

Visualization Solutions

PanelView Terminals and Industrial Computers



Product Specifications PanelView 5500

PanelView Plus 7 Performance

PanelView Plus 7 Standard

PanelView Plus 6

MobileView

PanelView 800

Industrial Computers and Monitors

Industrial automation

Elincom Group

European Union: www.elinco.eu

Russia: www.elinc.ru







What's Inside

Topic	Page
Add Visualization to Your Control System	3
Select a Visualization System	11
PanelView 5500 Terminals	13
PanelView Plus 7 — Performance Terminals	15
PanelView Plus 7 — Standard Terminals	17
PanelView Plus 6 — 700, 1000, 1250, and 1500 Terminals	19
PanelView Plus 6 — 400 and 600 Terminals	23
PanelView Plus 6 — Compact Terminals	25
MobileView Tethered Operator Terminals	27
PanelView 800 Terminals	29
PanelView Terminal Accessories	31
Integrated Display Computers	45
Non-display Computers	49
Industrial Monitors	51
Industrial Computer Accessories	53
HMI Software	59

This selection guide is meant to help you make initial decisions for the visualization products that are best suited for your system requirements. For detailed technical specifications, certifications, and environmental specifications, see the documentation links on the front cover of this selection guide.

For assistance and validation in final product selections, consider using the Configuration and Selection tools available at http://www.rockwellautomation.com/en/e-tools/index.html.

What's New

To help you optimize productivity, Rockwell Automation is expanding its portfolio with the PanelView™ 5500 operator interface that is integrated with the Studio 5000 View Designer® application. This integration helps you build modern applications more easily and make data-driven decisions faster. The PanelView 5550 interface offers a wide range of display sizes from 7″...19″ with wide screen, touch, and keypad options. In addition, it offers enhanced integration with Logix and an intuitive design environment.

For more information about PanelView 5500, including complete technical specifications, certifications, and environmental specifications, refer to the PanelView 5500 Specifications Technical Data, publication <u>2715-TD001</u>.

Add Visualization to Your Control System

As a machine builder or end user, you design control solutions with an eye toward how to improve safety, achieve higher levels of performance and efficiency, and better integrate with the rest of the manufacturing operation. To achieve these goals, you need a scalable, modular control system that offers safety, throughput, and information management capabilities to match the requirements of each application.

Visualization products from Rockwell Automation comprise a suite of scalable HMI software and operator interface hardware that provide plant floor machine operators, supervisors, engineers, and business managers a window to critical data and production and process information. All of this information can be obtained from the plant floor and displayed on a local HMI or remotely on a web browser.

Whether it's a machine-level or site-level HMI, a Windows CE platform, a smaller component HMI, or an industrial computer, Rockwell Automation has a portfolio of visualization solutions to match your system requirements.

PanelView HMI Terminals

PanelView[™] 5500 terminals, PanelView Plus 7 Performance terminals, PanelView Plus 7 Standard terminals, PanelView Plus 6 terminals, MobileView[™] tethered operator terminals, PanelView 800 terminals, Studio 5000 View Designer[®], FactoryTalk[®] View Machine Edition, and FactoryTalk View Site Edition provide premier integration in a number of ways:

- Reduced programming time with Logix native addressing and the ability to browse directly to Logix tags without creating a separate database.
- Simplified interaction of all networks with support for all Core Integrated Architecture® CIP networks including EtherNet/IP™, ControlNet, and numerous other drivers.
- Simplified development time with pre-engineered, pre-tested faceplates for specific motion, drives, and process applications.

PanelView HMI terminals are available with the following levels of control:

- Component Class
- Midrange (Small Control) Class
- Integrated Architecture Class

Component Class

This class combines a simple, powerful control core, a full suite of associated components, and a dedicated set of class-leading application development tools. These features provide enough control to meet machine control and end-customer requirements in the shortest possible time.

Typical Configurations

Micro800® with PanelView 800



Ethernet or Serial Connection

Midrange (Small Control) Class

This scalable control system helps machine builders and their customers cost-effectively match their application needs and standardize on one control platform while receiving real-time information for smaller applications.

Typical Configurations

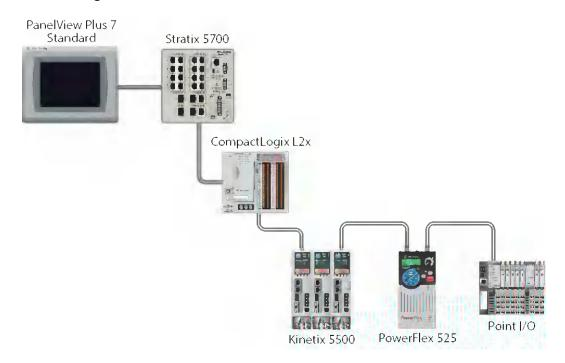
The following configurations are typically used in the midrange class:

- Star configuration
- Linear configuration
- Device Level Ring configuration

Star Configuration

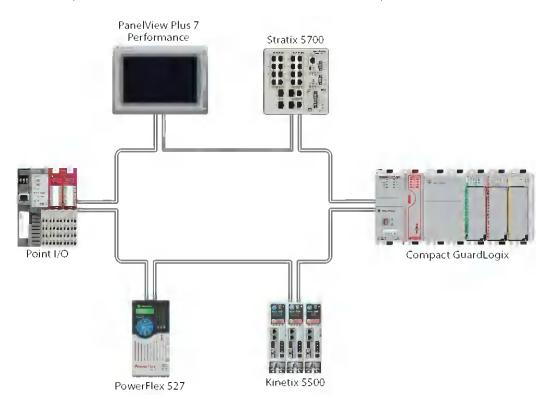


Linear Configuration



Device Level Ring Configuration

The PanelView Plus 7 standard terminal and the CompactLogix™ 5370 controller provide an integrated, Device Level Ring capable solution for mid-size applications. Typically, these applications are machine-level control applications that require smaller I/O quantities and benefit from EtherNet/IP communication capabilities.



Integrated Architecture Class

The Integrated Architecture™ system is unique in that it offers scalable, integrated safety, motion control, and visualization capabilities that are ideal for machine builders and end users who want one control and development environment, regardless of the application size or complexity. Large control systems integrate all control disciplines - process batch, discrete, drives, safety, and motion - into one connected and segmented, plant-wide infrastructure that uses a common design environment for all automation disciplines.

Typical Configurations

The following configurations are typically used in the integrated architecture class:

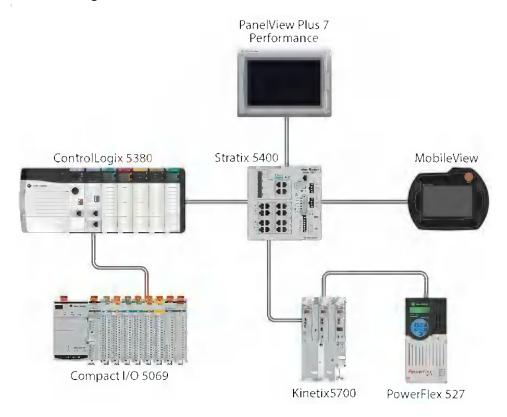
- Star configuration
- Linear configuration
- Device Level Ring configuration

Star Configuration

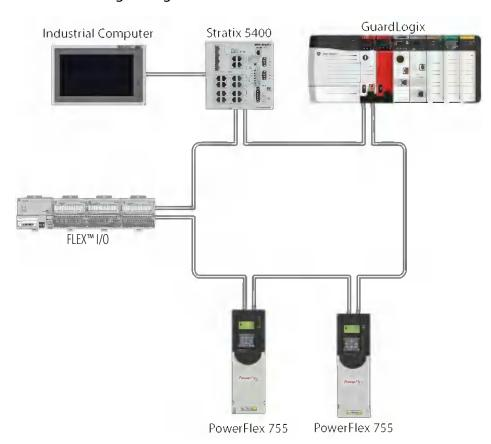


PowerFlex 753 PowerFlex 753

Linear Configuration



Device Level Ring Configuration



Select a Visualization System

To select a visualization system, choose from the following tables.

PanelView HMI Terminals

This table provides a quick glance at comparisons between the different HMI terminal platforms.

HMI Terminal Comparison

Family	PanelView™ 5500	PanelView Plus 7 Performance	PanelView Plus 7 Standard	PanelView Plus 6	PanelView Plus 6 Compact	MobileView™	PanelView 800
Preferred controller	ControlLogix® 5570 or CompactLogix™ 5370	ControlLogix or CompactLogix	ControlLogix or CompactLogix	ControlLogix or CompactLogix	CompactLogix	ControlLogix or CompactLogix	Micro800® and MicroLogix™
Display	LED backlit LCD, 262K colors, widescreen options	LED backlit LCD, 262K colors, widescreen options	LED backlit LCD, 262K colors, widescreen options	LED backlit LCD, 262K colors, grayscale options	LED backlit LCD, 262K colors, grayscale options	LED backlit LCD, 262K colors	LED backlit LCD, 65K colors, widescreen options
Size	7 in., 9 in. (wide), 10 in., 12 in. (wide), 15 in., or 19 in.	7 in., 9 in. (wide), 10 in., 12 in. (wide), 15 in., or 19 in.	4 in. (wide), 6 in., 7 in., 9 in. (wide), 10 in, 12 in. (wide), or 15 in.	4 in., 6 in., 7 in., 10 in, 12 in., or 15 in.	4 in., 6 in., or 10 in.	10 in. (wide)	4 in. (wide), 7 in. (wide), or 10 in.
Input type	touch screen keypad/touch screen	touch screen keypad/touch screen	touch screen	keypad touch screen keypad/touch screen	keypad touch screen keypad/touch screen	Function keys/touch Touch	touch screen touch screen + 4 keys
Communication	EtherNet/IP with DLR support	EtherNet/IP with DLR support Kepware Server available to support third-party Ethernet protocols.	EtherNet/IP with optional DLR support Kepware Server available to support third-party Ethernet protocols.	EtherNet/IP, DF1 (RS-232), and DH-485 (RS-232). Optional communication modules for 7-inch and larger sizes to support DH+, DH-485 (RS-485), and ControlNet. Kepware Server available to support third-party Ethernet and RS-232 protocols (Modbus TCP/RTU).	EtherNet/IP, DF1 (RS-232), and DH-485 (RS-232). Kepware Server available to support third-party Ethernet and RS-232 protocols (Modbus TCP/RTU).	EtherNet/IP	EthenNet/IP, DF1, and DH-485 Third-party communications: Modbus ASCII, Modbus RTU (Master and Slave/Unsolicited), and Modbus TCP.
USB	Yes	Yes	Yes	Yes	Yes	Yes	Yes
Programming software	Studio 5000®	FactoryTalk® View Studio for Machine Edition	FactoryTalk View Studio for Machine Edition	FactoryTalk View Studio for Machine Edition	FactoryTalk View Studio for Machine Edition	FactoryTalk View Studio for Machine Edition	Connected Components Workbench™ software
Operating system	None	Windows CE 6.0 operating system ⁽¹⁾	Windows CE 6.0 operating system ⁽¹⁾	Windows CE 6.0 operating system ⁽¹⁾	Windows CE 6.0 operating system ⁽¹⁾	Microsoft Windows Embedded Standard 7 SP1	None
Desktop access	None	Secured Desktop Access	Secured Desktop Access	Secured Desktop Access	Secured Desktop Access	None	None
User storage	512 MB RAM and 250 MB user storage	512 MB RAM and 512 MB storage	512 MB RAM and 512 MB storage	512 MB nonvolatile/256 or 512 MB RAM	512MB nonvolatile/256 MB RAM (400 and 600 only) 512 MB nonvolatile/512 MB RAM (1000 only)	4 GB DRAM/32 GB Flash	128MB RAM and 128MB storage (PV800 4-in.) 256MB RAM and 256MB storage (PV800 7-in. and PV800 10-in.)
SD Card	No	Yes	Yes	Yes	Yes	No	No
Power	AC or DC	AC or DC	DC	AC or DC	DC	DC	DC
	page <u>13</u>	page <u>15</u>	page <u>17</u>	page <u>19</u> and page <u>23</u>	page <u>25</u>	page <u>27</u>	page <u>29</u>

⁽¹⁾ Windows CE 6.0 operating system supports these features: FTP Server, VNC client/server, PDF reader, Active X controls, Third-party device support

Industrial Computers

- Rockwell Automation® industrial computers and monitors are built with high-grade components that are critical to the safety and success of applications in demanding industrial environments:
 - Seamless integration with the full suite of Rockwell Software® solutions, including the Integrated Architecture® platform and FactoryTalk® View software
 - Utilities for system backup and restore, hardware analysis, and troubleshooting
 - Unit-level immediate exchange program to reduce downtime
- If you need the processing power of an industrial computer with open-desktop and modern operating-system support, choose from the following options:

Integrated-Display Industrial Computers	Non-Display Computers	Industrial Monitors
Select models with and without displays for high performance applications.	Machine or rack-mount computers for applications where you do not need a display. The focus of these computers is on expandability.	Standard and Performance options for when you need a Class 1 Div 2 rated industrial monitor to enhance your system.
page <u>45</u>	page <u>49</u>	page <u>51</u>

PanelView 5500 Terminals



PanelView[™] 5500 terminals are operator interface terminals. They monitor and control devices that are attached to ControlLogix[®] 5570 and CompactLogix[™] 5370 series controllers over an EtherNet/IP network. Animated graphic and text displays provide operators a view into the operating state of a machine or process. Operators interact with the control system by using the touch screen or keypad of the terminal.

Features include the following:

- Tightly integrated control and design environment allows for information sharing between the terminal and the Logix platforms
- Studio 5000° environment provides one point of access for both Studio 5000 View Designer® and Studio 5000 Logix Designer® applications
- Connection to one ControlLogix 5570 or CompactLogix 5370 series controllers running V27 firmware or later
- Ethernet communication that supports Device Level Ring (DLR), linear, and star network topologies
- Supports up to 50 displays in the application
- Supports up to 500 Logix-based alarms

Terminal Features

Features	Description
High memory capacity	512 MB RAM and 250 MB user storage
Power input	DC or AC
Communication ports	Two 10/100Base-T, Auto MDI/MDI-X, built-in DLR Ethernet port for controller communication.
USB ports	Two USB high-speed 2.0 host ports (type A) support removable flash drives for external storage
Software Studio 5000 environment provides single portal to View Designer and Logix Designer applications	
Preferred controller ControlLogix 5570 and CompactLogix 5370 series controllers	

For complete technical specifications, certifications, and environmental specifications on the PanelView 5500 terminals, refer to the PanelView 5500 Specifications Technical Data, publication <u>2715-TD001</u>.

Terminal Selection


Model	Cat. No.	Color	Color Display		Brand
	Cat. No.	Size	Input	Power	Identity
	2715-T7CD		T	DC	Х
	2715-T7CD-B			DC	
	2715-T7CA		Touch	1.0	Х
700	2715-T7CA-B	7 in	7:0	AC	
700	2715-B7CD	7 111	Touch with keypad	DC AC	Х
	2715-B7CD-B				
	2715-B7CA				Х
	2715-B7CA-B			AC	
	2715-T9WD			DC	Х
900W	2715-T9WD-B	9 in. (wide)	Oir (wide) Tourk	νC	
700W	2715-T9WA	9 III. (Wide)	Touch	AC	Х
	2715-T9WA-B				

Terminal Selection

Model	Cat. No.	Color	Display	Input	Brand	
Model	Cat. No.	Size	Input	Power	Identity	
	2715-T10CD		Touch	DC	Х	
	2715-T10CD-B			DC		
	2715-T10CA		Ioucii	AC	Х	
1000	2715-T10CA-B	10 in.		AC.		
1000	2715-B10CD	10111.		DC	Х	
	2715-B10CD-B		Touch with	DC		
	2715-B10CA		keypad	AC	Х	
	2715-B10CA-B			AC.		
	2715-T12WD		Touch	DC	Х	
1200W	2715-T12WD-B	12 in. (wide)				
120000	2715-T12WA	12 III. (Wide)		AC	Х	
	2715-T12WA-B		1			
	2715-T15CD			DC	Х	
	2715-T15CD-B		Touch			
	2715-T15CA		Ioucii	AC	Х	
1500	2715-T15CA-B	15 in.		AC.		
1500	2715-B15CD	15111.		DC	Х	
	2715-B15CD-B		Touch with	DC		
	2715-B15CA		keypad	AC	Х	
	2715-B15CA-B			, nc		
	2715-T19CD			DC	Х	
1900	2715-T19CD-B	19 in.	Touch	ν		
1700	2715-T19CA	17111.	IUUCII	AC	Х	
	2715-T19CA-B			//C		

For information about accessories that are available for these terminals, see page 31.

PanelView Plus 7 – Performance Terminals



PanelView™ Plus 7 performance terminals are operator interface terminals. They monitor and control devices attached to ControlLogix® and CompactLogix™ 5370 controllers on an EtherNet/IP network. Animated graphic and text displays provide operators a view into the operating state of a machine or process. Operators interact with the control system by using touch screen or keypad input.

Features include the following:

- FactoryTalk® View Machine Edition software provides a familiar environment for creating HMI applications
- · Windows CE operating system with desktop access for configuration and third-party applications
- Connection to ControlLogix or CompactLogix 5370 controllers
- Ethernet communication that can support Device Level Ring (DLR), linear, or star network topologies
- Web browser, Microsoft file viewers, text editor, PDF viewer, remote desktop connection, and media player on the terminal desktop

Terminal Features

Features	Description		
High memory capacity	512 MB RAM and 512 MB storage Approx. 80 MB nonvolatile storage for applications		
Power input	DC or AC		
Communication ports	Two 10/100Base-T, Auto MDI/MDI-X, built-in DLR Ethernet port for controller communication		
USB ports Two USB 2.0 high-speed host port (type A) support removable flash drives for storage One high-speed 1.0 device port (type B) supports future connection to host computer			
Secure Digital (SD) card slot	One SD card slot		
Operating system	All terminals run the Windows CE 6.0 operating system (OS) which provides OS functionality that meets the needs of most users: • FTP server • VNC client/server • PDF reader • Active X controls • Third-party device support • FactoryTalk® ViewPoint		
Software	FactoryTalk® View Machine Edition Station (runtime) software, version 8.0 or later, is preloaded and activated on each terminal Single license support for FactoryTalk ViewPoint software, version 1.2 or later, gives remote users access to terminal displays via a standard web browser HMI applications are developed with FactoryTalk View Studio for Machine Edition software, which is purchased separately		
Preferred controller	ControlLogix		

For complete technical specifications, certifications, and environmental specifications on the PanelView Plus 7 Performance terminals, refer to the PanelView Plus 7 Performance Terminals Technical Data, publication <u>2711P-TD009</u>.

Terminal Selection

Model	TFT Colo	TFT Color Display			Brand
mouci	Cat No.	Size	Input	Power	Identity
	2711P-T7C22D9P		Touch	DC	Х
	2711P-T7C22D9P-B			DC	
	2711P-T7C22A9P		IOUCII	AC	Х
700	2711P-T7C22A9P-B	7-in.		AC	
700	2711P-B7C22D9P	/-111.		DC	Х
	2711P-B7C22D9P-B		Touch with	DC	
	2711P-B7C22A9P		keypad	AC	Х
	2711P-B7C22A9P-B			AC	
	2711P-T9W22D9P			DC	Х
000111	2711P-T9W22D9P-B	9-in.	Tawah		
900W	2711P-T9W22A9P	(Wide)	Touch	AC	Х
	2711P-T9W22A9P-B				
	2711P-T10C22D9P		Touch	DC	Х
	2711P-T10C22D9P-B				
	2711P-T10C22A9P			AC	Х
1000	2711P-T10C22A9P-B	10:			
1000	2711P-B10C22D9P	10-in.	Touch with keypad	DC	Х
	2711P-B10C22D9P-B				
	2711P-B10C22A9P			AC	Х
	2711P-B10C22A9P-B				
	2711P-T12W22D9P		1	DC	Х
120011	2711P-T12W22D9P-B	12-in.	Tawah		
1200W	2711P-T12W22A9P	(Wide)	Touch	AC	Х
	2711P-T12W22A9P-B				
	2711P-T15C22D9P			DC	Х
	2711P-T15C22D9P-B		Tourt		
	2711P-T15C22A9P		Touch	AC	Х
1500	2711P-T15C22A9P-B	15 :			
1500	2711P-B15C22D9P	15-in.		DC	Х
	2711P-B15C22D9P-B		Touch with		
	2711P-B15C22A9P		keypad	AC	Х
	2711P-B15C22A9P-B				
	2711P-T19C22D9P			DC	Х
4000	2711P-T19C22D9P-B	10.			
1900	2711P-T19C22A9P	19-in.	Touch	AC	Х
	2711P-T19C22A9P-B				

For information about accessories that are available for these terminals, see page <u>32</u>.

PanelView Plus 7 – Standard Terminals



PanelView™ Plus 7 Standard terminals are operator interface devices. They monitor and control devices that are attached to ControlLogix® 5570 and CompactLogix™ 5370 controllers on an EtherNet/IP network. Animated graphic and text displays provide operators a view into the operating state of a machine or process. Operators interact with the control system by using touch screen input.

PanelView Plus 7 Standard terminals include these features:

- Terminal functionality permits connection to 1 controller, up to 25 screens, and up to 200 alarms.
- FactoryTalk® View Machine Edition software provides a familiar environment for creating HMI applications.
- Windows CE operating system with desktop access for configuration and third-party applications.
- Ethernet communication that supports linear, star, and ring network topologies.
- PDF viewer to access PDF files that are stored on the terminal.
- More screen options including 4-in., 6-in., 7-in., 9-in., 10-in., 12-in., and 15-in. terminals.
- Widescreen option on three sizes: 4-in., 9-in., and 12-in. terminals.
- Greater screen resolution.
- Terminals are available with an Allen-Bradley® label, or with no label for customers who want to put their own labeling on the terminal.
- Certifications including Class 1, Div 2 and ATEX zones 2 and 22.

Terminal Features

Features	Description
High memory capacity	512 MB RAM and 512 MB storage
	Approx. 80 MB nonvolatile storage for applications
Power input	DC
Communication ports	Single 10/100Base–T, Auto MDI/MDI-X, Ethernet port for controller communication, or DLR
USB ports	One USB 2.0 high-speed host port (type A) support removal flash drives for storage
	One high-speed 1.0 device port (type B) supports connection to host computer
Secure Digital (SD) card slot	One high-speed 1.0 device port (type B) supports future connection to host computer
Operating system	All terminals run the Windows CE 6.0 operating system (OS) which provides OS functionality that meets the needs of most users: • FTP server • VNC client/server • PDF reader • Active X controls • Third-party device support • FactoryTalk® ViewPoint
Software	FactoryTalk® View Machine Edition Station (runtime) software, version 7.0 or later, is preloaded and activated on each terminal Single license support for FactoryTalk ViewPoint software, version 1.2 or later, gives remote users access to terminal displays via a standard web browser HMI applications are developed with FactoryTalk View Studio for Machine Edition software, which is purchased separately
Preferred controller	CompactLogix

For complete technical specifications, certifications, and environmental specifications on the PanelView Plus 7 Standard terminals, refer to the PanelView Plus 7 Standard Terminals Technical Data, publication <u>2711P-TD008</u>.

Terminal Selection

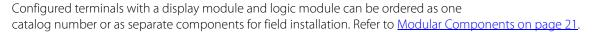
Model	Color Touch Display		Brand	DLR
	Cat. No.	Size	ldentity	Support
	2711P-T4W21D8S		Х	
400W	2711P-T4W21D8S-B	4 in.		
40000	2711P-T4W22D8S	(Wide)	Χ	Х
	2711P-T4W22D8S-B	-		Х
	2711P-T6C21D8S		Χ	
600	2711P-T6C21D8S-B	6 in.		
000	2711P-T6C22D8S	0 111.	Χ	Х
	2711P-T6C22D8S-B			Х
	2711P-T7C21D8S		Χ	
700	2711P-T7C21D8S-B	7 in.		
/00	2711P-T7C22D8S	/ III.	Χ	Х
	2711P-T7C22D8S-B	7		Х
	2711P-T9W21D8S		Χ	
900W	2711P-T9W21D8S-B	9 in.		
900W	2711P-T9W22D8S	(Wide)	Χ	Х
	2711P-T9W22D8S-B	-		Х
	2711P-T10C21D8S		Χ	
1000	2711P-T10C21D8S-B	10 in.		
1000	2711P-T10C22D8S	10 111.	Χ	Х
	2711P-T10C22D8S-B			Х
	2711P-T12W21D8S		Х	
1200W	2711P-T12W21D8S-B	12 in.		
1200W	2711P-T12W22D8S	(Wide)	Χ	Х
	2711P-T12W22D8S-B	-		Х
	2711P-T15C21D8S		Х	
1500	2711P-T15C21D8S-B	15 in.		
1300	2711P-T15C22D8S	ווו כו.	Х	Х
	2711P-T15C22D8S-B			Х

For information about accessories that are available for these terminals, see page <u>33</u>.

PanelView Plus 6 – 700, 1000, 1250, and 1500 Terminals

This platform uses modular components with value-added options for flexible system configuration. These components are usable across the entire PanelView™ Plus 6 platform and install with minimal effort:

- Color display modules that range from 6.5 inches to 15 inches in size with either key, touch screen, or combination key/touch-screen input
- Windows CE logic modules providing desktop access
- Optional communication modules for network communication



A high-bright display for outdoor use, plus conformal-coated and marine-certified components, extend the ability of this platform to operate in environments with even more stringent and varying requirements.

The core component of this platform is the high-performance logic module that runs a closed or open Windows CE desktop environment with optional, extended features and file viewers. System integrators and OEMs can configure and deploy systems that allow or restrict desktop access.

Terminal Features

Features	Description
High memory capacity	512 MB nonvolatile memory and 512 MB RAM
Power input	AC or DC
Network interface	Optional DH+™, DH-485, or ControlNet communication module
Communication ports	Ethernet, RS-232 serial
USB ports	2 USB host ports for connecting a USB mouse, keyboard, printer, and USB drives that are hot swappable 1 USB device port for connecting a host personal computer
Secure Digital (SD) card slot	Hot-swappable card slot supports 1784–SDx SD cards for transferring files, upgrading firmware, or logging data
Operating system	All terminals run the Windows CE 6.0 operating system (OS) which provides OS functionality that meets the needs of most users: • FTP server • VNC client/server • PDF reader • Active X controls • Third-party device support • FactoryTalk ViewPoint Additional functionality is available by ordering terminals with optional, extended features: • Internet Explorer™ web browser • Remote desktop connection • Media player • Microsoft file viewers for PowerPoint, Excel, and Word • WordPad text editor
Software	FactoryTalk® View Machine Edition Station (runtime) software, version 6.0 or later, is preloaded and activated on each terminal Single license support for FactoryTalk ViewPoint software, version 1.2 or later, gives remote users access to terminal displays via a standard web browser HMI applications are developed with FactoryTalk View Studio for Machine Edition software, which is purchased separately
Preferred controller	ControlLogix or CompactLogix

For complete technical specifications, certifications, and environmental specifications on the PanelView Plus 6 terminals, refer to the PanelView Plus 6 Specifications Technical Data, publication <u>2711P-TD005.</u>



Terminal Selection

Model ⁽¹⁾	dal ⁽¹⁾ Input Type		Color Display Size	Input	Onorating System		
Model	Keypad	Touch	Keypad/Touch	Color Display Size	Power	Operating System	
	2711P-K7C4D8	2711P-T7C4D8	2711P-B7C4D8		DC.		
	_	2711P-T7C4D8K ⁽²⁾	-		DC	Windows CE 6.0	
700	2711P-K7C4A8	2711P-T7C4A8	2711P-B7C4A8	7-in.	AC		
	2711P-K7C4D9	2711P-T7C4D9	2711P-B7C4D9		DC	Windows CE 6.0 with extended features	
	2711P-K7C4A9	2711P-T7C4A9	2711P-B7C4A9		AC	Williaows CE 0.0 With extended leatures	
	2711P-K10C4D8	2711P-T10C4D8	2711P-B10C4D8		DC	Windows CF 6.0	
1000	2711P-K10C4A8	2711P-T10C4A8	2711P-B10C4A8	10-in	AC	WIIIUOWS CE 0.0	
1000	2711P-K10C4D9	2711P-T10C4D9	2711P-B10C4D9		DC	Windows CF 6.0 with extended features	
	2711P-K10C4A9	2711P-T10C4A9	2711P-B10C4A9		AC	AAILIOOM2 CT O'O MITH EXTELIOEN IEGINIE	
	2711P-K12C4D8	2711P-T12C4D8	2711P-B12C4D8		0.6		
	-	2711P-T12C4D8K ⁽²⁾	-	- DC	DC	Windows CE 6.0	
1250	2711P-K12C4A8	2711P-T12C4A8	2711P-B12C4A8	12-in	AC		
	2711P-K12C4D9	2711P-T12C4D9	2711P-B12C4D9		DC	Windows CE 6.0 with extended features	
	2711P-K12C4A9	2711P-T12C4A9	2711P-B12C4A9		AC	Willdows CE 0.0 With extended leatures	
	2711P-K15C4D8	2711P-T15C4D8	2711P-B15C4D8		DC	Windows CE 6.0	
1500	2711P-K15C4A8	2711P-T15C4A8	2711P-B15C4A8		AC	WIIIQOWS CE 0.0	
1500	2711P-K15C4D9	2711P-T15C4D9	2711P-B15C4D9	15-111.	DC	Windows CF 6.0 with extended features	
	2711P-K15C4A9	2711P-T15C4A9	2711P-B15C4A9		AC	willdows CE o.U with extended reatures	

⁽¹⁾ These PanelView Plus 6 terminals include Ethernet and RS-232 Communication ports, and two USB ports.

⁽²⁾ This model includes conformal coating.

Modular Components

Display modules, logic modules, and communication modules can be ordered as separate components for field installation.

Display Modules

Model	Cat. No.	Input Type	Display	Marine Certified	Conformal Coated	Built-in Antiglare Overlay
	2711P-RDK7C	Keypad				
	2711P-RDK7CK	Keypau			Х	
	2711P-RDT7C					
700 Model	2711P-RDT7CK	Touch	7-in. color		Х	
700 Model	2711P-RDT7CM		7-III. COIOI	Х		
	2711P-RDB7C					
	2711P-RDB7CK	Keypad/Touch			Х	
	2711P-RDB7CM			Х		
	2711P-RDK10C	Keypad				
	2711P-RDT10C	Touch	10-in. color			
1000 Model	2711P-RDT10CM	louch		Х		
	2711P-RDB10C	Kaynad /Taysh				
	2711P-RDB10CM	Keypad/Touch		Х		
	2711P-RDK12C	Vauvaad				
	2711P-RDK12CK	Keypad			Х	
	2711P-RDT12C					
	2711P-RDT12CK		40.4		Х	
1250 Model	2711P-RDT12AG	Touch	12-in. color			Х
	2711P-RDT12H ⁽¹⁾					
	2711P-RDB12C		-			
	2711P-RDB12CK	Keypad/Touch			Х	
	2711P-RDK15C	Keypad				
1500 14 1 1	2711P-RDT15C	т	15 :			
1500 Model	2711P-RDT15AG	Touch	15-in. color			Х
	2711P-RDB15C	Keypad/Touch				

⁽¹⁾ This catalog number is a high-bright display module, indicated by the H at end of cat. no., which is designed for outdoor applications. The high-bright display module can be used only with DC-powered logic modules.

Logic Modules

Extended Features	Cat. No.	Power Input	Memory RAM/Nonvolatile	Communication	Marine Certified	Conformal Coated	Included Software
	2711P-RP8A	AC		Ethernet	Х		Windows CE 6.0 operating system without
	2711P-RP8D			RS-232 Network interface for communication module	Х		extended features/file viewersFactoryTalk View Machine Edition Station
No	2711P-RP8DK	DC	512 MB/512 MB		Х	Х	(runtime), version 6.0 or later FactoryTalk ViewPoint software, version 1.2 or later
	2711P-RP9A	AC		Ethernet	Х		Windows CE 6.0 operating system with extended
	2711P-RP9D			RS-232 Network interface communication module	Х		features/file viewers FactoryTalk View Machine Edition Station
Yes	2711P-RP9DK	DC	512 MB/512 MB		Х	Х	(runtime), version 6.0 or later • FactoryTalk ViewPoint software, version 1.2 or later

Communication Modules

Cat Na		Communication				Marine
Cat. No.	Ethernet	DH+	DH-485	ControlNet ⁽²⁾	Coated	Certified
2711P-RN6		Х	Х			
2711P-RN6K		Х	Х		Х	
2711P-RN15S				Х		Х
2711P-RN15SK				Х	Х	
2711P-RN20 ⁽¹⁾	Х					

 $^{(1) \}quad \text{All terminals have an Ethernet port. The cat. no. 2711P-RN20 module provides an additional Ethernet port.}$

For information about accessories that are available for these terminals, see page <u>34</u>.

⁽²⁾ Scheduled and unscheduled communication.

PanelView Plus 6 – 400 and 600 Terminals

The smaller PanelView™ Plus 6 - 400 and 600 terminals combine the display, logic, memory, and power into one base unit:

- The 400 model has a 3.5-in. color graphic display with keypad or combination key and touch input, or a grayscale display with keypad input.
- The 600 model has a 5.7-in. color or grayscale graphic display with keypad, touch screen, or combination keypad/touch-screen input.



This new generation of terminals runs the Windows CE 6.0 operating system similar to the PanelView Plus 6 - 700...1500 terminals. The terminals run HMI applications but also allow access to the desktop. For users with more complex application requirements, the 600 color terminals can be ordered with optional, extended features and file viewers.

Terminal Features

Features	Description
High memory capacity	512 MB nonvolatile memory and 256 MB RAM
Power input	AC or DC
Communication ports	Units are available with one of these communication options: RS-232 Ethernet and RS-232 Separate communication modules are not supported.
USB ports	 1 USB host ports for connecting a USB mouse, keyboard, printer, and USB drives that are hot swappable 1 USB device port for connecting a host personal computer
Secure Digital (SD) card slot	Hot-swappable card slot supports 1784-SDx SD cards for transferring files, upgrading firmware, or logging data
Operating system	All terminals run the Windows CE 6.0 operating system (OS) which provides OS functionality that meets the needs of most users: • FTP server • VNC client/server • PDF reader • FactoryTalk Viewpoint • Active X controls • Third-party device support Additional functionality is available for the 600 terminals by ordering terminals with these optional, extended features: • Internet Explorer™ web browser • Media player • Microsoft file viewers for PowerPoint, Excel, and Word • WordPad text editor
Software	 FactoryTalk® View Machine Edition Station (runtime) software, version 6.10 or later, is preloaded and activated on each terminal HMI applications are developed with FactoryTalk View Studio for Machine Edition software, which is purchased separately
Reset and default switches	Provide easy access to diagnostic and repair operations
Preferred controller	CompactLogix™ or ControlLogix®

For complete technical specifications, certifications, and environmental specifications on the PanelView Plus 6 terminals, refer to the PanelView Plus 6 Specifications Technical Data, publication 2711P-TD005.

Terminal Selection

Model ⁽¹⁾		Input Type			Comm	Communication		•
Model	Keypad	Touch	Keypad/Touch	- Display Size	RS-232	Ethernet	Power	Operating System
	2711P-K4M5A8	_	_		Х		AC	
	2711P-K4M5D8	_	_	A in Croussala	Х		DC	
	2711P-K4M20A8	_	_	4-in. Grayscale	Х	Х	AC	
400	2711P-K4M20D8	_	_		Х	Х	DC	
400	2711P-K4C5A8	_	2711P-B4C5A8		Х		AC	
	2711P-K4C5D8	_	2711P-B4C5D8	4 in Color	Х		DC	Windows CE 6.0
	2711P-K4C20A8	_	2711P-B4C20A8	4-in. Color	Х	Х	AC	
	2711P-K4C20D8	_	2711P-B4C20D8		Х	Х	DC	
	2711P-K6M5A8	2711P-T6M5A8	2711P-B6M5A8		Х		AC	
	2711P-K6M5D8	2711P-T6M5D8	2711P-B6M5D8		Х		DC	
	2711P-K6M20A8	2711P-T6M20A8	2711P-B6M20A8	- 6-in. Grayscale	Х	Х	AC	
	2711P-K6M20D8	2711P-T6M20D8	2711P-B6M20D8		Х	Х	DC	
	2711P-K6C5A8	2711P-T6C5A8	2711P-B6C5A8		Х		AC	
600	2711P-K6C5D8	2711P-T6C5D8	2711P-B6C5D8		Х		DC	
000	2711P-K6C20A8	2711P-T6C20A8	2711P-B6C20A8		Х	Х	AC	
	2711P-K6C20D8	2711P-T6C20D8	2711P-B6C20D8	6-in. Color TFT	Х	Х	DC	
	2711P-K6C5A9	2711P-T6C5A9	2711P-B6C5A9		Х		AC	
	2711P-K6C5D9	2711P-K6C5D9 2711P-T6C5D9 2711P-B6C5D9		Х		DC	Windows CE 6.0 wit extended features and	
	2711P-K6C20A9	2711P-T6C20A9	2711P-B6C20A9		Х	Х	AC	viewers
	2711P-K6C20D9	2711P-T6C20D9	2711P-B6C20D9	1	Х	Х	DC	

 $^{(1) \}quad \text{These PanelView}^{\text{\tiny{TM}}} \, \text{Plus 6 terminals include one USB port.}$

For information about accessories available for these terminals, see page <u>34</u>.

PanelView Plus 6 – Compact Terminals

The next generation PanelView[™] Plus 6 Compact 400, 600, and 1000 terminals offer just the right hardware and software functionality to meet the needs of mid-size applications. Any application that is created for a compact terminal is also compatible with other PanelView Plus 6 terminals. Key features include the following:

- 25 displays and 200 alarm messages supported in the FactoryTalk® View Compact Machine Edition application
- Fixed hardware configurations without the addition or replacement of modular components



Terminal Features

Features	Description
High memory capacity	512 MB nonvolatile memory and 256 MB RAM ^(T)
Power input	DC DC
Communication ports	RS-232 serial and Ethernet
USB ports	1 USB device port for connecting a host personal computer
Secure Digital (SD) card slot	Hot-swappable card slot supports 1784-SDx SD cards for transferring files, upgrading firmware, or logging data
Operating system	All terminals run the Windows CE 6.0 operating system (OS) providing OS functionality needed for most users needs: • FTP server • VNC client/server • PDF reader • FactoryTalk Viewpoint • Active X controls • Third-party device support
Software	 FactoryTalk® View Machine Edition Station (runtime) software, version 6.10 or later, is preloaded and activated on each terminal Single license support for FactoryTalk ViewPoint software, version 1.2 or later, gives remote users access to a terminal display via standard web browser HMI applications are developed with FactoryTalk View Studio for Machine Edition software, which is purchased separately Connection to single controller by using either RSLinx® Enterprise software, version 5.51 or later, or KEPServer software
Preferred controller	CompactLogix™

⁽¹⁾ The 10.4 in. terminal comes with 512 MB nonvolatile memory and 512 MB RAM.

For complete technical specifications, certifications, and environmental specifications on the PanelView Plus 6 terminals, refer to the PanelView Plus 6 Specifications Technical Data, publication <u>2711P-TD005</u>.

Terminal Selection

Model		Display			
Model	Keypad	Touch	Keypad/Touch	Size	Туре
	2711PC-K4M20D8	_	_		Grayscale
400	_	_	2711PC-B4C20D8	4-in.	Color
	_	_	2711PC-B4C20D8-LR		Low Reflective
600	_	2711PC-T6M20D8	_	6-in.	Grayscale
000	_	2711PC-T6C20D8	_	0-111.	Color
1000	_	2711PC-T10C4D8	_	10-in.	COIOI

For information about accessories that are available for these terminals, see page <u>37</u>.

PanelView Plus 6 –	Compact Terminals
--------------------	-------------------

Notes:

MobileView Tethered Operator Terminals





The MobileView[™] 2711T family of human machine interface (HMI) devices have a rugged design with Microsoft® Windows® 7 Embedded Standard. The MobileView 2711T terminal features include a 3-position enable switch, touch and function keys, and stop push buttons. These features allow operator access to the safety system of the machine and the general interface to its control system.

The MobileView 2711T terminal is ideal for various applications, including:

- Operator panel for machines and plants
- Teach and programming panel for robots
- Test, maintenance, and startup

The MobileView 2711T terminal easily adapts to specific applications by using configurable operating and control elements. A cable and junction box are required for the operation of a MobileView terminal.

Terminal Features

Features	Description
Display size	10 in.
Enabling Switch	Yes
High memory capacity	4 GB RAM/32 GB SSD
Power input	DC
Communication ports	10/100 Ethernet
USB ports	One USB host port
Secure Digital (SD) card slot	Internal SD card
Operating system	All terminals run the Windows® 7 Embedded Standard operating system (OS).
Software	FactoryTalk® View Studio for Machine Edition
Preferred controller	ControlLogix®

For complete technical specifications, certifications, and environmental specifications on the MobileView tethered operator terminals, refer to the MobileView Tethered Operator Terminal Technical Data, publication <u>2711T-TD001</u>.

Terminal Selection

Model	Cat. No.	Input Type	Stop Button	Additional Options
	2711T-T10R1N1	Touch		Neither key switch nor momentary button
2711T	2711T-B10R1K1	Touch and function keys	Red E-stop	Key switch
2/111	2711T-B10R1M1	louch and function keys		Momentary button
	2711T-T10G1N1	Touch	Gray Stop	Neither key switch nor momentary button

For information about accessories that are available for these terminals, see page <u>38</u>.

MobileView Tethered Opera	ator Terminals
---------------------------	----------------

Notes:

PanelView 800 Terminals

When you need an essential component but with a reduced cost, look to the PanelView™ 800 family of operator interface devices. The PanelView 800 platform features a full line of 4-inch, 7-inch, and 10-inch displays (PanelView Component terminals maintain their 2-inch and 3-inch displays). Preferred integration with Allen-Bradley® MicroLogix™, Micro800®, CompactLogix™ 5370 L1, and SLC™ 500 families of logic controllers offers a control and visualization solution for various applications. The PanelView 800 platform includes the Connected Components Workbench™ software as the common programming software.



Other key features include the ability to do the following:

- Secure information on screens with user name and password protection.
- Display information in languages including Chinese, Portuguese, French, Italian, German, Spanish, and Korean.
- Alert operators with alarm messages that include embedded variables and an alarm status/history.
- Upload and download groups of data or parameter settings within the recipe feature.
- Use Connected Components Workbench™ software, the integrated design and configuration software that offers HMI programming and controller programming within the same common platform.

Terminal Features

Features	Description
High memory capacity	128 MB RAM and 128 MB storage (PV800 4-in.) 256 MB RAM and 256 MB storage (PV800 7-in. and PV800 10-in.)
Power input	24V DC
Communication ports	Serial ⁽¹⁾ and Ethernet
USB ports	One USB high-speed 2.0 host port
Software	Connected Components Workbench with DesignStation
Preferred controller	MicroLogix, Micro800, and CompactLogix 5370 L1 controllers

⁽¹⁾ Serial refers to RS-232 (DF1), RS-232 (DH-485), RS-485 communication.

For complete technical specifications, certifications, and environmental specifications on the PanelView 800 terminals, refer to the PanelView 800 Terminals Technical Data, publication <u>2711R-TD001</u>.

For complete technical specifications, certifications, and environmental specifications on the PanelView™ Component terminals, refer to the PanelView Component Specifications Technical Data, publication 2711C-TD001.

Terminal Selection

Model	Cat. No.	Display		Input Type	
	Cat. No.	Size	Туре	- input type	
	2711R-T4T	4 in.	Color transmissive TFT	Analog touch and function keys	
PanelView 800	2711R-T7T	7 in.		Analog touch	
	2711R-T10T	10 in.		Analog touch	
PanelView	2711C-F2M	2-in.	Monochrome transflective STN	Four function keys	
Component C200	2711C-K2M	Z-III.		Ten function keys and numeric keypad	
PanelView Component C300	2711C-T3M	3-in.		Touch screen	
	2711C-K3M	J-III.		Ten function keys and numeric keypad	

For information about accessories that are available for these terminals, see page <u>39</u>.

PanelView Terminal Accessories

The tables in this chapter list accessories and communication cables available for PanelView™ terminals.

PanelView 5500 Accessories

The following tables list accessories for PanelView 5500 terminals.

Protective Overlays

Cat. No.	PanelView 5500 Termi- nal Model	Input	Display	Quantity
2711P-RGT7SP		Touch		
2711P-RGB7P	7 in.	Touch with key- pad	_	
2711P-RGT9SP	9 in.	Touch	Wide	
2711P-RGT10SP		loucii		
2711P-RGB10P	10 in.	Touch with key- pad	_	3
2711P-RGT12SP	12 in.	Touch	Wide	
2711P-RGT15SP		loucii		
2711P-RGB15P	15 in.	Touch with key- pad	_	
2711P-RGT19P	19 in.	Touch		

Power Supplies and Power Terminal Blocks

Cat. No.	Description	Quantity
1606-XLP95E	DIN-rail power supply, 2428V DC output voltage, 95 W	
1606-XLP100E	DIN-rail power supply, 2428V DC output voltage, 100 W	1
2711P-RSACDIN	DIN-rail power supply, AC-to-DC, 85265V AC, 4763 Hz	
2711P-RTBAP	3-pin AC power terminal block	10
2711P-RTBDSP	3-pin DC power terminal block	10

Mounting Hardware

Cat. No.	Description	Quantity
2711P-RMCP	Mounting levers	16

Battery Replacement

Cat. No.	Description	Quantity
2711P-RY2032	Lithium coin cell battery, CR2032 equivalent	1

PanelView Plus 7 Accessories – Performance Terminals

The following tables list accessories for PanelView Plus 7 Performance terminals.

Protective Overlays

Cat. No.	PanelView Plus 7 Terminal Model	Input	Quantity
2711P-RGT7SP	7 in.	Touch	
2711P-RGB7P	/ III.	Touch with keypad	
2711P-RGT9SP	9 in. (wide)	Touch	
2711P-RGT10SP	10 in.	loucii	
2711P-RGB10P	10 111.	Touch with keypad	3
2711P-RGT12SP	12 in. (wide)	Touch	
2711P-RGT15SP	15 in.	loudii	
2711P-RGB15P	13 .	Touch with keypad	
2711P-RGT19P	19 in.	Touch	

Mounting Hardware

Cat. No.	Description	Quantity
2711P-RMCP ⁽¹⁾	Mounting levers	16

⁽¹⁾ These levers are also used with the PanelView 5500 terminals.

Battery Replacement

Cat. No.	Description	Quantity
2711P-RY2032	Lithium coin cell battery, CR2032 equivalent	1

Secure Digital (SD) Cards

Cat. No.	Description	Quantity
1784-SD1	1 GB SD card	1
1784-SD2	2 GB SD card	'

Power Supplies

Cat. No.	Description	Quantity
1606-XLP95E	DIN-rail power supply, 2428V DC output voltage, 95 W	
1606-XLP100E	DIN-rail power supply, 2428V DC output voltage, 100 W	1
2711P-RSACDIN	DIN-rail power supply, AC-to-DC, 85265V AC, 4763 Hz	

Terminal Blocks

Cat. No.	Description	Quantity	
2711P-RTBAP	3-pin AC power terminal block	10	
2711P-RTBDSP	3-pin DC power terminal block	10	

PanelView Plus 7 Accessories – Standard Terminals

The following tables list accessories for PanelView Plus 7 standard 4, 6, 7, 9, 10. 12, and 15-inch terminals. Display modules, logic modules, and communication modules can be ordered as separate components for field installation.

Protective Overlays

Cat. No.	PanelView Plus 7 Terminal Model	Input	Quantity
2711P-RGT4S	4 in. (Wide)		
2711P-RGT6S	5 in.		
2711P-RGB7SP	6 in.		
2711P-RGT9SP	9 in. (Wide)	Touch	3
2711P-RGT10SP	10 in.		
2711P-RGT12SP	12 in. (Wide)		
2711P-RGT15SP	15 in.		

Mounting Hardware

Cat. No.	Description	Quantity
2711P-RMCS	Mounting levers	12

Battery Replacement

Cat. No.	Description	Quantity
2711P-RY2032	Replacement battery CR2032 coin-cell equivalent battery	1

Battery Cover

Cat. No.	Description	Quantity
2711P-RYKS	Replacement cover for the battery compartment.	3

SD Cover

Cat. No.	Description	Quantity
2711P-RCKS	Replacement cover for the SD compartment.	3

Terminal Blocks

Cat. No.	Description	Quantity
2711P-RTBAP	DC power terminal block	10

PanelView Plus 6 Accessories

The following tables list accessories for PanelView Plus 6 – 400, 600, 700, 1000, 1250, and 1500 terminals.

Programming Cables

Cat. No.	Terminal Model	Description	Length
6189V-USBCBL2	400, 600	Programming cable that connects the USB device port of the terminal to a USB host	1.8 m (6 ft)
2711C-CBL-UU02	700, 1000, 1250, 1500	port of a computer	2 m (6.5 ft)

Function Key Legend Inserts

Cat. No.	Terminal Model ⁽¹⁾	Description
2711P-RFK6	600 keypad and keypad/ touch	
2711P-RFK7	700 keypad	
2711P-RFK10	1000 keypad	Blank legend inserts and software
2711P-RFK12	1250 keypad	
2711P-RFK15	1500 keypad	

⁽¹⁾ Applies to keypad and keypad/touch-screen terminals.

Secure Digital (SD) Cards

Cat. No.	Terminal Model	Description
1784-SD1	400, 600, 700, 1000, 1250, 1500	1 GB Secure Digital (SD) card
1784-SD2		2 GB Secure Digital (SD) card

Antiglare Overlays

Cat. No. ⁽¹⁾	Terminal Model	Туре
2711P-RGB4	400 grayscale or color	Keypad, Key/Touch
2711P-RGK6	600 grayscale or color	Reypau, Rey/Touch
2711P-RGT6	000 grayscale of color	Touch
2711P-RGK7	700	Keypad, Key/Touch
2711P-RGT7	700	Touch
2711P-RGK10	1000	Keypad, Key/Touch
2711P-RGT10	1000	Touch
2711P-RGK12	1250	Keypad, Key/Touch
2711P-RGT12	1230	Touch
2711P-RGK15	1500	Keypad, Key/Touch
2711P-RGT15	1300	Touch

⁽¹⁾ Three overlays are shipped with each catalog number.

Mounting Hardware

Cat. No.	Terminal Model	Description	Quantity
2711P-RTFC	400,600	Mounting levers	0
2711P-RTMC	700, 1000, 1250, 1500	Mounting clips	0

Battery Replacement

Cat. No.	Terminal Model	Description	Quantity
2711P-RY2032	400, 600, 700, 1000, 1250, 1500	Replacement battery CR2032 coin-cell equivalent battery	1

Power Supply and Power Terminal Blocks

Cat. No.	Terminal Model	Description	Quantity
2711P-RSACDIN	400, 600, 700, 1000, 1250, 1500	DIN-rail power supply, AC-to-DC, 85265V AC, 4763 Hz	1
2711P-6RSA		AC power module converts a DC-powered terminal to AC power	
2711P-RVAC	400,600	AC power terminal block	
2711P-TBDC		DC power terminal block	10
2711P-RTBAC3	700, 1000, 1250, 1500	AC power terminal block	10
2711P-RTBDC2	700, 1000, 1230, 1300	2-pin DC power terminal block	

Solar Visor

Cat. No.	Terminal Model	Description
2711P-RVT12	700, 1000, 1250, 1500	Solar visor for 1250 high-bright display module, cat. no. 2711P-RDT12H

Backlight Replacements

Cat. No.	Terminal Model	Series	Number of Backlights
2711P-RL7C	700	A and B	
2711P-RL7C2		C and D	1
2711P-RL10C	1000	A	1
2711P-RL10C2		B and C	
2711P-RL12C	1250	A and B	2
2711P-RL12C2		С	1
2711P-RL15C	1500	В	2

Bezel Replacements

Cat. No.	Terminal Model	Туре
2711P-RBK7		Keypad
2711P-RBT7	700	Touch
2711P-RBB7		Key/Touch
2711P-RBK10		Keypad
2711P-RBT10	1000	Touch
2711P-RBB10		Key/Touch
2711P-RBK12		Keypad
2711P-RBT12	1250	T 1
2711P-RBT12H ⁽¹⁾		Touch
2711P-RBB12		Key/Touch
2711P-RBK15		Keypad
2711P-RBT15	1500	Touch
2711P-RBB15		Key/Touch

 $^{(1) \}quad \text{Applies to the cat. no. 2711P-RDT12H 1250 high-bright display module.}$

Plus View Plus 6 Accessories – Compact Terminals

The tables list accessories for PanelView Plus 6 Compact terminals.

Secure Digital (SD) Cards

Cat. No.	Description
1784-SD1	1 GB SD card
1784-SD2	2 GB SD card

Antiglare Overlays

Cat. No. ⁽¹⁾	Terminal Model	Input Type		
Cat. No.	reminal model	Keypad	Touch	Key/Touch
2711P-RGB4	400 grayscale or color	Х		Х
2711P-RGT6	600 grayscale or color		Х	
2711P-RGT10	1000 color		Х	

⁽¹⁾ Three overlays are shipped with each catalog number.

Mounting Hardware

Cat. No.	Description	Quantity
2711P-RTFC	Mounting levers (600 only)	Q
2711P-RTMC	Mounting levers for (1000 only)	O

Power Supply and Power Terminal Blocks

Cat. No.	Description	Quantity
2711P-RSACDIN	DIN-rail power supply, AC-to-DC, 85265V AC, 4763 Hz	
2711P-6RSA	AC power module converts a DC-powered terminal to AC power (400 and 600 only)	1
2711P-TBDC DC power terminal block (400 and 600 only)		10
2711P-RTBDC2	2-pin DC power terminal block (1000 only)	10

Cables

Cat. No.	Description	Length
6189V-USBCBL2	Programming cable that connects the USB device port of the terminal to a USB host port of a computer (400 and 600 only)	1.8 m (6 ft)
2711C-CBL-UU02	Programming cable that connects the USB device port of the terminal to a USB host port of a computer (1000 only)	2 m (6.5 ft)

Battery Replacement

Cat. No.	Description	Quantity
2711P-RY2032	Replacement battery CR2032 coin-cell equivalent battery	1

MobileView™ Tethered Operator Terminal Accessories

The tables list accessories for the 2711T tethered operator terminals.

Cables

Cat. No.	Description
2711T-5MCABLE	Connection cable (5 m/16.4 ft) to connect the terminal to the junction box.
2711T-10MCABLE	Connection cable (10 m/32.8 ft) to connect the terminal to the junction box.
2711T-15MCABLE	Connection cable (15 m/49.2 ft) to connect the terminal to the junction box.

Junction Box

Cat. No.	Description
2711T-JBIP20DC	IP20 junction box that is 24V DC powered and includes a junction box cap.

Mounting Bracket

Cat. No.	Description
2711T-BRACKET	Mounting bracket for stationary operation or to store the terminal.

Bridge Connector

Cat. No.	Description
2711T-JUMP	Bridge connector that serves to bypass E-stop contactors so a machine or automation system can operate without a MobileView tethered operator terminal.

PanelView 800 Terminal Accessories

The tables list accessories for PanelView 800 and PanelView Component terminals.

Antiglare Overlays

Cat. No. ⁽¹⁾	PanelView Component	Input Type		
	Model	Function Key	Numeric Keypad	Touch
2711C-RG2F	C200	Х		
2/ I IC-NGZF	C300			Х
2711C-RG2K	C200		Х	
	C300		Х	
2711C-RG6T	C600			Х
2711C-RG10T	C1000			Х

⁽¹⁾ Three overlays are shipped with each catalog number.

Power Terminal Blocks

Cat. No.	Description	Quantity
2711C-RJ422	RS-422/RS-485 connector with resistor ⁽¹⁾	10
2711-TBDC	DC power terminal block	10

⁽¹⁾ This power terminal block is also used with PanelView 800 terminals.

Power Supply

Cat. No.	Description	
2711P-RSACDIN	DIN-rail mount AC-to-DC power supply, 85265V AC, 4763 Hz ⁽¹⁾	1

⁽¹⁾ This power supply is also used with PanelView 800 terminals.

Adapter Plate Kit

Cat. No. Description		Quantity
2711R-APK7	PanelView 800 Adapter Plate Kit for 7-Inch Terminal	1
2711R-APK10	PanelView 800 Adapter Plate Kit for 10-Inch Terminal] '

PanelView Terminal Communication Cables

The following tables list communication cables available for the PanelView family of terminals.

PanelView Plus 7 Terminals

The following tables list runtime communication cables for PanelView Plus 7 Standard (400W, 600, 700, 900W, 1000, 1200W, 1500) and PanelView Plus 7 Performance (700, 900W, 1000, 1200W, 1500, and 1900) terminals.

All PanelView Plus 7 terminals use a standard Ethernet 1585J-M type or 2711P-CBL-EX04 (4m/14 ft) cable for application transfers between a computer and the terminal and between the terminal and the Ethernet connection of the controller.

Communication Cables: PanelView Plus 7 Terminals to PLC-5® Controllers

I	PLC-5®E
PanelView Plus 7 Standard (400W, 600, 700, 900W, 1000, 1200W, 1500)	Port: CH2 Ethernet RJ45 Protocol: EtherNet/IP
PanelView Plus 7 Performance (700, 900W, 1000, 1200W, 1500, and 1900)	1585J-M type cable or 2711P-CBL-EX04 (4 m/14 ft)

Communication Cables: PanelView Plus 7 Terminals to SLC Controllers

	SLC™ 5/05
Panel View Plus 7 Standard (400W, 600, 700, 900 1000, 1200W, 1500))	W, Port: CH1 – Ethernet – RJ45 Protocol: EtherNet/IP
PanelView Plus 7 Performance (700, 900W, 1000 1200W, 1500, and 1900)	, 1585J-M type cable or 2711P-CBL-EX04 (4 m/14 ft)

Communication Cables: PanelView Plus 7 Terminals to MicroLogix Controllers

I	MicroLogix™ 1100, 1400
PanelView Plus 7 Standard (400W, 600, 700, 900W, 1000, 1200W, 1500)	Port: Ethernet - RJ45 Protocol: EtherNet/IP
PanelView Plus 7 Performance (700, 900W, 1000, 1200W, 1500, and 1900)	1585J-M type cable or 2711P-CBL-EX04 (4 m/14 ft)

Communication Cables: PanelView Plus 7 Terminals to CompactLogix Controllers

•		CompactLogix™ L35E, L23E, L32E, 1768- ENBT, and 5370 L1, L2, L3	
	PanelView Plus 7 Standard (400W, 600, 700, 900W, 1000, 1200W, 1500)	Port: Ethernet - RJ45 Protocol: EtherNet/IP	
	PanelView Plus 7 Performance (700, 900W, 1000, 1200W, 1500, and 1900)	1585J-M type cable or 2711P-CBL-EX04 (4 m/14 ft)	

Communication Cables: PanelView Plus 7 Terminals to ControlLogix Controllers

	ControlLogix®
PanelView Plus 7 Standard (400W, 600, 700, 900W, 1000, 1200W, 1500)	Communication Module: 1756-ENBT, 1756-ENxT Protocol: EtherNet/IP
PanelView Plus 7 Performance (700, 900W, 1000, 1200W, 1500, and 1900)	1585J-M type cable or 2711P-CBL-EX04 (4 m/14 ft)

PanelView Plus 6 Terminals

The following tables list runtime communication cables for PanelView Plus 6 (400, 600, 700, 1000, 1250, 1500) terminals. PanelView Plus 6 Compact terminals use the same cables as PanelView Plus 6 (400 and 600) terminals.

All PanelView Plus 6 terminals use a standard Ethernet 1585J-M type or 2711P-CBL-EX04 (4m/14 ft) cable for application transfers between a computer and the terminal.

Communication Cables: PanelView Plus 6 Terminals to PLC-5 Controllers

	PLC-5, PLC-5C, PLC-5E	PLC-5, PLC-5C, PLC-5E	PLC-5E	PLC-5C
	Port: CH0 – 25-pin RS-232 Protocol: DF1	Port: CH1/CH2 DH+™ Protocol: DH+™	Port: CH2 Ethernet RJ45 Protocol: EtherNet/IP	Port: ControlNet Port Protocol: ControlNet
PanelView Plus 6 Compact 400, 600, 1000		_		_
PanelView Plus 6 400, 600	2711-NC13 (5 m/16 ft) or 2711- NC14 (10 m/32 ft) cable	_	1585J-M type cable or 2711P-CBL-	_
PanelView Plus 6 700, 1000, 1250, 1500	(Requires DB9 to DB25 adapter)	Requires 2711P-RN6 or 2711P-RN6K module, with shielded twinaxial cable (1770-CD)	EX04 (4 m/14 ft)	Requires 2711P-RN15S or 2711P- RN15SK module, and 1786 ControlNet media

Communication Cables: PanelView Plus 6 Terminals to SLC Controllers

	SLC 5/01, 5/02, 5/03	SLC 5/03, 5/04, 5/05	SLC 5/04	SLC 5/05
	Port: CH1 - RJ45 Protocol: DH-485	Port: CH0 – 9-pin RS-232 Protocol: DF1 or DH-485 (point-to- point)	Port: CH1 Protocol: DH+	Port: CH1 – Ethernet – RJ45 Protocol: EtherNet/IP
PanelView Plus 6 Compact 400, 600, 1000	Requires 1761-NET-AIC module, and 2711-NC13 (5 m/16 ft) or 2711-	2711-NC13 (5 m/16 ft) 2711-NC14 (10 m/32 ft)	_	1585J-M type cable or 2711P-CBL- EX04 (4 m/14 ft)
PanelView Plus 6 400, 600	NC14 (10 m/32 ft) cable		_	
PanelView Plus 6 700, 1000, 1250, 1500	Requires 2711P-RN6 module, with 1761-CBL-ASO3 (3 m/10 ft) or 1761-CBL-ASO9 (9 m/30 ft) cable		Requires 2711P-RN6 or 2711P-RN6K module, with shielded twinaxial cable (1770-CD)	

Communication Cables: PanelView Plus 6 Terminals to MicroLogix Controllers

MicroLogix 1400, 1500LRP		MicroLogix 1000, 1100, 1200, 1400, 1500LSP	MicroLogix 1100, 1400	
	Port: CH1/CH2 - 9-pin RS-232 Protocol: DF1 or DH-485 (point-to-point)	Port: CH0 – 8-pin Mini-DIN Protocol: DF1 or DH–485 (point-to-point)	Port: Ethernet – RJ45 Protocol: EtherNet/IP	
PanelView Plus 6 Compact 400, 600, 1000				
PanelView Plus 6 400, 600	2711-NC13 (5 m/16 ft) or2711-NC14 (10 m/ 32 ft) cable (Requires DB9 to DB25 adapter)	2711-NC21 (5 m/16 ft) or 2711-NC22 (15 m/ 49 ft)	1585J-M type cable or 2711P-CBL-EX04 (4 m/ 14 ft)	
PanelView Plus 6 700, 1000, 1250, 1500		,	,	

Communication Cables: PanelView Plus 6 Terminals to CompactLogix Controllers

	CompactLogix	CompactLogix L35E, L23E, L32E, 1768- ENBT	CompactLogix L35CR, L32C, 1768-CNB, 1768-CNBR
	Port: CHO – 9-pin RS-232 Protocol: DF1 or DH-485 (point-to-point)	Port: Ethernet - RJ45 Protocol: EtherNet/IP	Port: ControlNet Port Protocol: ControlNet
PanelView Plus 6 Compact 400, 600, 1000			
PanelView Plus 6 400, 600	2711-NC13 (5 m/16 ft) 2711-NC14 (10 m/32 ft)	1585J-M type cable or 2711P-CBL-EX04 (4 m/ 14 ft)	1786 ControlNet media
PanelView Plus 6 700, 1000, 1250, 1500	2711 11011 (10111) 32 10	,	

Communication Cables: PanelView Plus 6 Terminals to ControlLogix Controllers

	ControlLogix	ControlLogix	ControlLogix	ControlLogix
	Port: CH0 – 9-pin RS-232 Protocol: DF1 or DH-485 (point-to- point)	Communication Module: 1756- ENBT, 1756-EN2T Protocol: EtherNet/IP	Communication Module: 1756-CNB Protocol: ControlNet	Communication Module: 1756- DHRIO Protocol: DH+
PanelView Plus 6 Compact 400, 600, 1000				_
PanelView Plus 6 400, 600	2711-NC13 (5 m/16 ft) 2711-NC14 (10 m/32 ft)	1585J-M type cable or 2711P-CBL- EX04 (4 m/14 ft)	1786 ControlNet media	_
PanelView Plus 6 700, 1000, 1250, 1500	2711 (1011) 3210	2.2. (Shielded twinaxial cable (1770-CD)

Communication Cables: PanelView Plus 6 Terminals to Interface Modules

Protocol	PanelView Plus 6 Comm Port	1747-AIC		1761-NET-AIC		1761-NET-ENI
	400, 600 700, 1000, 1250, 1500		Port 1 (9-pin)	Port 2 (8-pin Mini DIN)	Port 3 (DH-485)	Port 2 (8-pin Mini DIN)
DF1	RS-232 port All terminals	_	2711-NC13 (5 m/16 ft) 2711-NC14 (10 m/32 ft)	2711-NC21 (5 m/16 ft) 2711-NC22 (15 m/49 ft) Null modem required	_	1761-CBL-AP00 (5 m) 1761-CBL-PM02 (2 m) 2711-CBL-PM05 (5 m) 2711-CBL-PM10 (10 m)
DH-485	RS-232 port All terminals	_	2711-NC13 (5 m/16 ft) 2711-NC14 (10 m/32 ft)	2711-NC21 (5 m/16 ft) 2711-NC22 (15 m/49 ft) Null modem required		
	DH-485 port 7001500 terminals only Requires 2711P-RN6 or 2711P-RN6K	Direct connection to single AIC with Belden 9842 cable ⁽¹⁾	_	_	Direct connection to single AIC+ with Belden 9842 cable ⁽¹⁾	_

⁽¹⁾ Use the serial port on the PanelView Plus 6 terminal with an AIC+ module for a DH-485 network solution.

PanelView 800 and PanelView Component Terminals

This section lists the cables that can be used to connect PanelView 800 and PanelView Component terminals to various controllers.

Cables for PanelView 800 and PanelView Component Terminals

Cat. No.	Description	For Use With
2711C-CBL-UU02	USB-A host to USB-B device cable, 2 m (6.5 ft)	C200, C300
2711P-CBL-EX04	Ethernet crossover CAT5 cable, 4.3 m (14 ft)	PanelView 800: 4-in, 7-in., and 10-in.
1747-CP3	Serial 9-pin D-shell to 9-pin D-shell null modem cable, 3 m (10 ft)	
1761-CBL-PM02	Serial 9-pin D-shell to 8-pin mini DIN cable, 2 m (6.5 ft)	C200, C300 PanelView 800: 4-in, 7-in., and 10-in.
2711C-CBL-AB03	RS-485 5-pin to RJ45 cable	
1763-NC01 series A	8-pin Mini DIN to 6-pin RS-485 terminal block	PanelView 800: 4-in, 7-in., and 10-in.

Communication Cables: PanelView 800 and PanelView Component Terminals to MicroLogix Controllers⁽¹⁾

Protocol	Port	MicroLogix (8-pin Mini DIN) 1000, 1100, 1400, 1200LSP, 1500LSP (CH0)	MicroLogix (9-pin D-shell) 1500LRP (CH1)	MicroLogix 1100/1400 RS-485 (1763-NC01)	MicroLogix 1100, 1400 Ethernet
DF1 DH-485	RS-232	1761-CBL-PM002	1747-CP3	Use AIC+ module (1761-NET-AIC) connect to port 3	
	RS-485 ⁽²⁾	_	_	Belden 3106A or #9842 or equivalent	_
Modbus	RS-232	1761-CBL-PM002	1747-CP3	Use AIC+ module (1761-NET-AIC) connect to port 3	
Ethernet (MicroLogix/ENI)2	Ethernet	_	_	_	CAT5 Ethern

⁽¹⁾ The communication cables that are listed in this table are also used to connect PanelView 800 terminals to MicroLogix controllers.

Communication Cables: PanelView 800 Terminals to Micro800 Controllers

Protocol	PanelView 800 Port	Micro820	Micro830	Micro850	Micro800 Plug-in Module (2080-SERIALISOL)
Modbus (RTU) (HD)	RS-232		1761-CBL-PM02	1761-CBL-PM02	(2)
	RS-485 ⁽¹⁾	(2)	(2)	(2)	
Modbus unsolicited (HD)	RS-232		1761-CBL-PM02	1761-CBL-PM02	
	RS-485 ⁽¹⁾	1	(2)	(2)	
Ethernet (AB CIP)	Ethernet	2711P-CBL-EX04 (CAT5	N/A ⁽³⁾	2711P-CBL-EX04 (CAT5	N/A ⁽³⁾
Modbus TCP		Ethernet)		Ethernet)	
Serial (AB CIP)	RS-232	(2)	1761-CBL-PM02	1761-CBL-PM02	(2)

 $^{(1) \}quad \text{RS-485 is isolated and is recommended for connecting to only one device with an isolated port.}$

⁽²⁾ RS-485 is isolated and is recommended for connecting to only one device with an isolated port.

⁽²⁾ This controller includes a terminal block and requires wiring.

⁽³⁾ This connectivity is not available for this controller.

Communication Cables: PanelView 800 Terminals to CompactLogix 5370 L1 Controllers

Protocol (CIP)	PanelView 800 Port	CompactLogix 5370 L1
Ethernet	2711P-CBL-EX04	2711P-CBL-EX04
(CompactLogix)	(CAT5 Ethernet)	(CAT5 Ethernet)

Integrated Display Computers



When you require a view into your operations, Rockwell Automation® integrated display computers serve as the foundation for visualization control of processes and machinery by using information displays to repair, maintain, or start a process. Industrially rated components are selected to ensure continuous operation in the most demanding environments. Fanless designs are available for mission-critical applications. Integrated display computers provide seamless integration with the full suite of Rockwell Software® solutions, including the Integrated Architecture® platform and FactoryTalk® View software.

Performance Models (Series F)

Performance models are equipped with features designed to meet the most demanding integrated display computer needs:

- MLC or SLC solid-state drives with both AC and DC power input options
- 12-, 15-, 17-, or 19-inch display options
- Stainless steel NEMA 4X options
- Non-display options are available
- Lockable front-accessible USB 3.0 port
- Core i3 processor and expandable memory up to 16 GB
- Expansion options through a PCle slot and an accessory kit for adding PCl or additional PCle
- CompactFlash Type II slot with cover
- Rated to 55 °C (131 °F) for 12-, 15-, and 17-inch displays, and 50 °C (122 °F) for 19-inch displays
- Flush panel design minimizes debris buildup
- Single-touch resistive touch screens
- Front user interface button

Advanced Models (Series F)

Advanced models offer many of the same features as the Performance models, but the Advanced models include greater computing capacity:

- MLC or SLC solid-state drives with both AC and DC power input options
- 15-, 17-, or 19-inch display options, including 15-inch and 19-inch wide screen versions
- Core i7 processor and expandable memory up to 16 GB
- CompactFlash Type II slot with cover
- Expansion options through a PCIe slot and an accessory kit for adding PCI or additional PCIe
- Rated to 0...50 °C (32...122 °F) for 15-inch and 19-inch widescreen models and 19-inch non-widescreen models
- Rated 0...55 °C (32...131 °F) for 15-inch and 17-inch non-widescreen models
- Multi-touch capacitive touch screens
- Front user interface button
- RAID server model available

Terminal Features

F4	Des	scription
Features	Performance	Advanced
Processor	Intel i3-4102E; two cores; 1.6 GHz	Intel i7-4700EQ; four cores; 2.4 GHz
RAM	4 GB (2x 2 GB) ⁽¹⁾	8 GB (2 x 4 GB) ⁽¹⁾
Storage	Solid State – 1x 32 GB SLC, 2.5 in. SATA SSD Solid State – 1x 256 GB MLC, 2.5 in. SATA SSD	Solid State - 1x 32 GB SLC, 2.5 in. SATA SSD Solid State - 1x 256 GB MLC, 2.5 in. SATA SSD RAID - 2x 256 GB, 2.5 in. SATA SSD
Optical Storage	None supplied, but can be added via the 6189V-ODD kit	1 DVD-RW/CD-RW
Expansion Slots	1 PCI Express x8 (upgradable to 1 PCI, 2PCI, 2 PCIe x4, or 1 PCIe x4+ 1 PCI with Separate PCI riser kits)	1 PCI Express x8 (upgradable to 1 PCI, 2PCI, 2 PCIe x4, or 1 PCIe x4+ 1 PCI with Separate PCI riser kits)
Power	A	CorDC
Operating System	Windows	7 SP1 (64-bit) or
Operating System	Windows Embedded Standard 7	Windows Server 2008 R2 SP1

⁽¹⁾ Can be upgraded to 16 GB RAM.

For complete technical specifications, certifications, and environmental specifications on the industrial computers and monitors, refer to the Industrial Computers and Monitors Specifications Technical Data, publication <u>IC-TD001</u>.

Terminal Selection — 6181P Integrated Display Computers - Performance Models (Series F)

Model	Cat. No.	Display Size	Aspect Ratio	Bezel Type	Storage	Windows Operating System	Power
	6181P-00N2MW71AC				256 GB MLC SSD		AC
	6181P-00N2MW71DC	-			230 db WILC 330	Windows 7 SP1 (64-bit)	DC
Non-display	6181P-00N2SW71AC					Williauws / SFT (04-bit)	AC
Non-uispiay	6181P-00N2SW71DC]			32 GB SLC SSD		DC
	6181P-00N2SE71AC]			32 db 3LC 33b	Windows Embedded Standard 7	AC
	6181P-00N2SE71DC]				Willdows Ellibedded Stalidaid /	DC
	6181P-12A2MW71AC				256 GB MLC SSD		AC
	6181P-12A2MW71DC				230 GD WILC 33D	Windows 7 SP1 (64-bit)	DC
12-inch	6181P-12A2SW71AC	12.1 in.		Aluminum		Willdows 7 St 1 (01 bit)	AC
12-IIICII	6181P-12A2SW71DC	12.1 111.			32 GB SLC SSD		DC
	6181P-12A2SE71AC				32 db 3EC 33b	Windows Embedded Standard 7	AC
	6181P-12A2SE71DC					Willdows Embedded Stalldald /	DC
	6181P-15A2MW71AC						AC
	6181P-15A2MW71DC		4:3		256 GB MLC SSD		DC
	6181P-15C2MW71AC		1.5	Stainless Steel	250 GD INIEC 550	Windows 7 SP1 (64-bit)	AC
	6181P-15C2MW71DC			Stuffiess Steel		Williaows7 St 1 (OT-bit)	DC
15-inch	6181P-15A2SW71AC	15 in.					AC
15 men	6181P-15A2SW71DC	15 III.		Aluminum			DC
	6181P-15A2SE71AC			/ (((((((((((((((((((((((((((((((((((((32 GB SLC SSD	Windows Embedded Standard 7	AC
	6181P-15A2SE71DC				32 db 31c 33b	Timasiis Embedded Staildaid 7	DC
	6181P-15C2SW71AC			Stainless Steel		Windows 7 SP1 (64-bit)	AC
	6181P-15C2SW71DC					ווע דטן דוכ לכייטווויי	DC

Terminal Selection — 6181P Integrated Display Computers - Performance Models (Series F)

Model	Cat. No.	Display Size	Aspect Ratio	Bezel Type	Storage	Windows Operating System	Power
	6181P-17A2MW71AC			Aluminum			AC
	6181P-17A2MW71DC			Alullillulli	256 GB MLC SSD		DC
	6181P-17C2MW71AC			Stainless Steel	200 GD IVILC 300	Windows 7 CD1 (64 hit)	AC
	6181P-17C2MW71DC	=		Stalliless Steel		Windows 7 SP1 (64-bit)	DC
17-inch	6181P-17A2SW71AC	17 in.					AC
17-111011	6181P-17A2SW71DC	- 17 111.		Aluminum			DC
	6181P-17A2SE71AC	=	Stail Stail	Alullillulli	32 GB SLC SSD	Windows Embedded Standard 7	AC
	6181P-17A2SE71DC	=			32 (ID 3LC 33D		DC
	6181P-17C2SW71AC			Stainless Steel			AC
	6181P-17C2SW71DC					Windows 7 SP1 (64-bit)	DC
	6181P-19A2MW71AC			Aluminum	- 256 GB MLC SSD		AC
	6181P-19A2MW71DC			Alullillulli			DC
	6181P-19C2MW71AC	=		Stainless Steel			AC
	6181P-19C2MW71DC	=		Stalliless steel			DC
19-inch	6181P-19A2SW71AC	19 in.					AC
19-111011	6181P-19A2SW71DC	- 19111.		Aluminum			DC
	6181P-19A2SE71AC			Alullillulli	32 GB SLC SSD	W. I. 5 11 G. 17	AC
	6181P-19A2SE71DC				27 AD 2FC 32N	Windows Embedded Standard 7	DC
	6181P-19C2SW71AC	1		Carinlana Can I	1	\\\\\\\\\\\\\\\\\\\\\\\\\\\\\\\\\\\\\\	AC
	6181P-19C2SW71DC	1		Stainless Steel		Windows 7 SP1 (64-bit)	DC

Terminal Selection — 6181P Integrated Display Computers - Advanced Models (Series F)

odel	Cat. No.	Display Size	Aspect Ratio	Bezel Type	Storage	Windows Operating System	Power
	6181P-00N3MW71AC				256 GB MLC SSD		AC
	6181P-00N3MW71DC				230 GD WILC 33D	Windows 7 SP1 (64-bit)	DC
Non dienlau	6181P-00N3SW71AC				32 GB SLC SSD	Williaows / SFT (64-DIL)	AC
Non-uispiay	6181P-00N3SW71DC	_	_		32 db 3LC 33b		DC
Non-display 15-inch 17-inch	6181P-00N3MS81AC				RAID ⁽¹⁾	Windows Sarvar 2008 P2 SP1	AC
	6181P-00N3MS81DC				IMID	WIIIUUWS SELVEL 2000 NZ SLI	DC
	6181P-15A3MW71AC				256 GB MLC SSD		AC
6181P-15A3SW71AC 6181P-15A3SW71DC 4:3 32 GB SLC SSD	6181P-15A3MW71DC		1.2		230 db MLC 330		DC
	6181P-15A3SW71AC		4.3		3.7 CB CI C CCD		AC
					DC		
	6181P-15B3MW71AC	- 15 III. -	16:9		256 CR MIC SSD	_	AC
	6181P-15B3MW71DC				230 db MLC 33b		DC
	6181P-15B3SW71AC				32 GB SLC SSD		AC
	6181P-15B3SW71DC						DC
15-inch	6181P-17A3MW71AC				256 GB MLC SSD		AC
	6181P-17A3MW71DC	17 in.		Aluminum	230 GD IVILC 330	Windows 7 SP1 (61-hit)	DC
	6181P-17A3SW71AC	17 111.		Alullillulli	32 GB SLC SSD	Williams / SF I (04-pil)	AC
	6181P-17A3SW71DC		5:4		32 db 3LC 33b		DC
	6181P-19A3MW71AC		3.4		256 GB MLC SSD		AC
	6181P-19A3MW71DC				230 db MLC 330		DC
	6181P-19A3SW71AC				32 GB SLC SSD		AC
19-inch	6181P-19A3SW71DC	19 in.			25 do 25C 220		DC
19-inch	6181P-19B3MW71AC	17 111.			256 GB MLC SSD	1	AC
	6181P-19B3MW71DC		16:9		730 GD INIEC 33D		DC
	6181P-19B3SW71AC		10.7		32 GB SLC SSD		AC
	6181P-19B3SW71DC	7			25 AD 2FC 22D	Windows Server 2008 R2 SP1 Windows 7 SP1 (64-bit)	DC

 $^{(1) \}quad \mathsf{RAID} = \mathsf{Redundant} \ \mathsf{Array} \ \mathsf{of} \ \mathsf{Independent} \ \mathsf{Disks}$

For information about accessories that are available for these terminals, see page <u>53</u>.

Non-display Computers



6177R non-display computers take advantage of the Intel second-generation core processors to provide powerful, highly-reliable platforms suited for industrial environments. These computers are available in rugged machine-mount (750R) and rack-mount (1450R) form factors and offer powerful remote management, onboard backup/restore, and integrated diagnostic capabilities. Numerous expansion slots extend the versatility of these computers.

Terminal Features

Features		Description				
reatures	750R Model	1450R Model				
Processor	Ir	Intel Core i3-2120				
		3.3 GHz				
		Or				
	Ir	ntel Core i5-2400				
		3.1 GHz				
RAM		4 GB				
		32 GB max				
		Or				
		8 GB				
		32 GB max				
Optical Storage		DVD-RW				
Expansion Slots	1 PCI1 PCI Express x161 PCI Express x41 PCI Express x1	4 PCI1 PCI Express x161 PCI Express x41 PCI Express x 1				
Power		AC				
Operating System	No	No Operating System				
	Windov	ws XP Professional SP3				
	Windows 7	7 Professional (64 bit) SP1				
	Windows S	Windows Server 2008 R2 (64 bit) SP1				
	Windows	8.1 Industry Pro (64 bit)				
	Windows Serv	ver 2012 Standard R2 (64 bit)				

For complete technical specifications, certifications, and environmental specifications on the industrial computers and monitors, refer to the Industrial Computers and Monitors Specifications Technical Data, publication <u>IC-TD001</u>.

Terminal Selection — 750R Machine-mount Non-display Computers

Model	Cat. No.	Package Features	Windows Operating System	Processor	RAM	Hard Disk Drive	
	6177R-MMPXP		Windows XP Professional SP (32 bit)		4 GB		
	6177R-MMPW7	Performance	Windows 7 Professional (64 bit) SP1	Intel Core i3-2120 3.3 GHz	32 GB max	500 GB	
	6177R-MMPN0		No Operating System	3.5 GHZ			
750R	6177R-MMAW7	Advanced	Windows 7 Professional (64 bit) SP1				
/5UK	6177R-MMSS8	Server	Windows Server 2008 R2 (64 bit) SP1		8 GB 32 GB max	(2) 500 GB ⁽¹⁾	
	6177R-MMSN0	Jei vei	No Operating System	Intel Core i5-2400 3.1 GHz		(2) 500 GBV	
	6177R-MMAW8	Advanced	Windows 8.1 Industry Pro (64 bit)	3.1 GHZ		500 GB	
	6177R-MMS12	Server	Windows Server 2012 Standard R2 (64 bit)			(2) 500 GB ⁽¹⁾	

⁽¹⁾ Enabled for RAID 1 operation.

Terminal Selection — 1450R Rack-mount Non-display Computers

Model	Cat. No.	Mounting	Package Features	Windows Operating System	Processor	RAM	Hard Disk Drive
	6177R-RMPXP			Windows XP Professional SP3 (32 bit)		4 GB	
	6177R-RMPW7		Performance	Formance Windows 7 Professional (64 bit) SP1 Intel Core i3-2120 No Operating System Intel Core i3-2120 3.3 GHz		32 GB	500 GB
	6177R-RMPN0				max	200 GR	
1450R	6177R-RMAW7	4U Rack	Advanced	Windows 7 Professional (64 bit) SP1		8 GB 32 GB	
145UK	6177R-RMSS8	40 Nack	Server	Windows Server 2008 R2 (64 bit)SP1	Ī.,,,,,,,,,,,,,,,,,,,,,,,,,,,,,,,,,,,,		(2) 500 GB ⁽¹⁾
	6177R-RMSN0 6177R-RMAW8		Server	No Operating System	Intel Core i5-2400 3.1 GHz		(5) 200 GR
			Advanced	Windows 8.1 Industry Pro (64 bit)	3.1 GHZ	max	500 GB
	6177R-RMS12	1	Server	Windows Server 2012 Standard R2 (64 bit)			(2) 500 GB ⁽¹⁾

⁽¹⁾ Enabled for RAID 1 operation.

For information about accessories that are available for these terminals, see page <u>56</u>.

Industrial Monitors

Industrial monitors deliver the latest in LCD technology for rugged industrial environments. Combine these monitors with any of the Rockwell Automation® non-display computers to create a powerful visualization, maintenance, control, or information computing solution:

- The performance monitors are ideal for special purpose environments such as UL Class I Division II, and food and beverage areas, providing excellent protection against heat, shock, and vibration. Combine with the 6181X hazardous location computer for a complete system solution.
- The standard monitors are suited for control-room and non-hazardous location use.
- Cables and power supplies are included with these monitors.

For complete technical specifications, certifications, and environmental specifications on the industrial computers and monitors, refer to the Industrial Computers and Monitors Specifications Technical Data, publication IC-TD001.



Model	Cat. No.	Display Size	Mounting	Resistive Touch Screen	Bezel
	6176M-15PN		Panel		Aluminum
1550M	6176M-15PT	15-in.		Х	Alullillulli
1330101	6176M-15VN	TFT LCD display	VESA		Plastic
	6176M-15VT		VEDA	Х	Flastic
	6176M-17PN		Panel		Aluminum
1750M	6176M-17PT	17-in.		Х	Alullillulli
1730141	6176M-17VN	TFT LCD display	VESA		Plastic
	6176M-17VT		VLJA	Х	Flasuc
-	6176M-19PN		Panel 19-in.		Aluminum
1050M	6176M-19PT	19-in.		Х	Alullillulli
1950M	6176M-19VN	TFT LCD display	VECA		Plastic
	6176M-19VT		VESA	X	FIGSUL





Terminal Selection — 6186M Performance Monitors

Model	Cat. No.	Display Size	Mounting	Resistive Touch Screen	Bezel
1200M	6186M-12PN	12.1-in.			
1200101	6186M-12PT	TFT LCD display		Х	Aluminum
	6186M-15PN				Alullillulli
1500M	6186M-15PT	15-in.		Х	
ISOUM	6186M-15PNSS	TFT LCD display			Stainless Stee
	6186M-15PTSS			Х	- 3(8)(1)(53) 3(66)
	6186M-17PN		Panel		Aluminum
1700M	6186M-17PT	17-in.	ranei	Х	Alullillulli
1700141	6186M-17PNSS	TFT LCD display			Ctainlass Ctar
	6186M-17PTSS			Х	Stainless Steel
	6186M-19PN				Aluminum
1900M	6186M-19PT	19-in.		Х	Aluminum
1900141	6186M-19PNSS	TFT LCD display			Stainless Stee
	6186M-19PTSS			Х	Stailliess stee

For information about accessories that are available for these terminals, see page <u>57</u>.

Industrial Computer Accessories

Integrated Display Computers

The following tables list accessories for the 6181P integrated display computers.

Storage Drives

Cat. No.	Description	For Use With
6189V-CFSSD8GB	CompactFlash 8 GB solid-state drive	
6189V-CFSSD16GB	CompactFlash 16 GB solid-state drive	
6189V-6181TRAY	Empty 2.5" HDD Tray	
6189V-6181HDD100GB	Replacement 2.5-in. 100 GB HDD mounted in HDD Tray	6181P (Series F)
6189V-6181SSD32GB	Replacement 2.5-in. 32 GB SLC SSD mounted in SSD Tray	
6189V-6181SSD64GB	Replacement 2.5-in. 64 GB SLC SSD mounted in SSD Tray	
6189V-6181SSD256GB	Replacement 2.5-in. 256 GB MLC SSD mounted in SSD Tray	

Memory Modules

Cat No.	Description	For Use With	
6189V-8GSODDR3	Replacement DDR3 Memory 2 x 4 GB SO-DIMM	6181P (Series F)	
6189V-16GSODDR3	Upgrade DDR3 Memory 2 x 8 GB SO-DIMM		

Add-in Cards and Modules

Cat No.	Description	For Use With
6189V-PCIENET	Ethernet PCI card, 10/100/1000Mbps	
6189V-EXTPCI2	PCle Slot Expansion Kit: Contains extended back panel and three riser cards total: 1 PCle 4x and 1 PCl 2 PCle 4x 2 PCl	6181P (Series F)
6189V-PCIR	PCIe Slot Legacy Kit: Riser card for 1 PCI	

Power Supply

Cat. No.	Description	For Use With
6189V-PSU6181DC	Replacement DC Power Supply	6181P (Series F) ⁽¹⁾
6189V- PSU6181AC	Replacement AC Power Supply	6181P (Series F) ⁽²⁾

⁽¹⁾ Must only be used with DC units.

Protective Screen Covers

Cat. No.	Description	Quantity	For Use With
6189V-SCRNCOVER12			6181P/F, 6181P (Series F)
6189V-SCRNCOVER15	Protective Screen Cover	10	6181P/F, 6181P (Series F) ⁽¹⁾
6189V-SCRNCOVER17			6181P/F, 6181P (Series F)

⁽²⁾ Must only be used with AC units.

(1) Excludes 16:9 wide screen models.

Mounting Hardware

Cat. No.	Description	For Use With
6189V-MCLPS3	14 Replacement Mounting Clips	6181P (Series F)
6189V-BOOKBRKT	Bookshelf Bracket for Non-Display Model	6181P Non-Display (Series F)

Cables

Cat. No.	Description	For Use With	
6189V-DVICBL2	Digital video cable, 2 m (6.5 ft)	6181P (Series F)	
6189V-DVICBL5	Digital video cable, 5 m (16.4 ft)		

Industrial Keyboards and Pointing Devices

Cat. No.	Description	Material	For Use With
6189V-HPMOUSE	PS/2™ desktop mouse, three buttons	Stainless Steel	
6189V-HPMOUSEP	PS/2 panel-mount mouse, three buttons		
6189V-KBDEPS1	PS/2 desktop keyboard/mouse, 116 keys		6181P (Series F)
6189V-KBPEPS1	PS/2 panel-mount keyboard mouse, 116 keys		
6189V-KBDEPC1U	USB desktop keyboard/mouse, 116 keys	Polycarbonate	

Adapters

Cat. No.	Description	For Use With
6189V-DPDVI	Display Port to DVI-D Adapter	6181P (Series F)
6189V-DPVGA	Display Port to VGA Adapter	OTOTI (SCIICST)

Replacement Parts

Cat No.	Description	For Use With
6189V-ODD	Replacement and Upgrade Kit - CD/DVD	
6189V-USBKEY	Key for front USB port	6181P (Series F)
6189V-ACCESSBOX6181	Replacement accessory box	

Hazardous Location Computers

The following tables list accessories for hazardous location computers.

Memory Modules

Cat. No.	Description
6189X-4GDDR2	4 GB DDR2 memory

Mounting Hardware

Cat. No.	Description	Quantity
6189X-MCLPS	Mounting clips	10

Storage Drives

Cat. No.	Description
6189V-CFSSD8GB	CompactFlash 8 GB solid-state drive
6189V-CFSSD16GB	CompactFlash 16 GB solid-state drive

Non-display Computers

The following tables list accessories for the 6177R non-display computers.

Storage Drives

Cat. No.	Description	For Use With	
6189V-35HDD500GB	3.5-in. 500 GB SATA hard disk drive	750R, 1450R (6177R Series C)	
6189V-35HDDTRAY	Empty hard disk drive tray	/ / JUK, 143UK (01//K Selles C)	

Memory Modules

Cat. No.	Description	For Use With
6189V-4GDDR3	4 GB DDR3 memory	750R, 1450R (6177R Series C)

Add-in Cards and Modules

Cat No.	Description	For Use With
6189V-PCIENET	Ethernet PCI card, 10/100/1000 Mbps	6177R
6189V-PCIBARMM	I/O card retention bracket	6177R Machine Mount
6189V-PCIBARRM	I/O card retention bracket	6177R Rack Mount

Mounting Hardware

Cat. No.	Description	For Use With
6189V-RACKSLIDES	Rackslides for mounting computer in rack cabinet	6177R Rack Mount

Cables

Cat. No.	Description	For Use With
6189V-DVIVGA	DVI-I to VGA adapter	6177R

Industrial Keyboards and Pointing Devices

Cat No.	Description	Material	For Use With
6189V-HPMOUSE	PS/2 desktop mouse, three buttons	Stainless Steel	
6189V-HPMOUSEP	PS/2 panel-mount mouse, three buttons		
6189V-KBDEPS1	PS/2 desktop keyboard/mouse, 116 keys		6177R
6189V-KBPEPS1	PS/2 panel-mount keyboard mouse, 116 keys		
6189V-KBDEPC1U	USB desktop keyboard/mouse, 116 keys	Polycarbonate	

Industrial Monitors

The following tables list accessories for the 6176M and 6186M industrial monitors.

Power Supply

Cat. No.	Description	For Use With
6189V-MPS3	AC-to-DC power adapter	6176M, 6186M

Protective Screen Covers

Cat. No.	Description	Quantity	For Use With
6189V-SCRNCOVER12			6186M-12
6189V-SCRNCOVER15	Protective screen cover	10	6176M-15, 6186M-15
6189V-SCRNCOVER17			6176M-17, 6186M-17

Mounting Hardware

Cat. No.	Description	Quantity	For Use With
6189V-MCLPS2	Mounting Clips	12	6176M
6189V-MCLPS3		14	6186M

Cables

Cat No.	Description	For Use With
6189V-DVICBL2	Digital video cable, 2 m (6.5 ft)	
6189V-DVICBL5	Digital video cable, 5 m (16.4 ft)	
6189V-TCHCBL2	Serial touch screen cable, 2 m (6.5 ft)	6176M, 6186M
6189V-VGACBL2	Analog VGA video cable, 1.8 m (6 ft)	
6189V-USBCBL2	USB touch screen cable, 1.8 m (6 ft)	

the alternative to	C		A	
Industrial	Com	puter	Acces	sories

Notes:

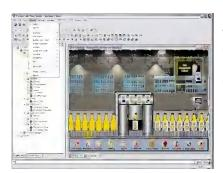
FactoryTalk HMI Software

FactoryTalk® View performance and visibility HMI software, including FactoryTalk View Machine Edition, FactoryTalk View Site Edition, FactoryTalk ViewPoint, and FactoryTalk View Studio are designed with a common look, feel, and navigation to help speed HMI development and training time.

Supporting the Rockwell Automation® Integrated Architecture® platform, FactoryTalk View software is part of the scalable and unified suite of monitoring and control solutions that are designed to span machine-level applications through supervisory-level HMI applications across a network. This suite of HMI software products offers you a common development environment, application reuse, and architecture to increase productivity, reduce operation costs, and improve quality.

Combining Rockwell Automation hardware with its software provides comprehensive application support from an industry leader. For a complete list of available HMI software, visit http://www.rockwellautomation.com/rockwellsoftware.

FactoryTalk View Machine Edition Software



FactoryTalk View Machine Edition (ME) software supports both open and embedded operator interface solutions for monitoring and controlling individual machines or small processes. This software features a consistent operator interface across multiple platforms, including Microsoft Windows 8.1, 7, XP, Server, and Embedded Compact solutions. Factory Talk View ME software consists of a design and runtime environment.

FactoryTalk View Studio Software

FactoryTalk View Studio software is the design environment for creating and testing HMI applications, including graphic displays, trends, alarms, and real-time animation. Runtime files can be generated to run on a PanelView™ Plus terminal or industrial computer.

FactoryTalk View ME Station

FactoryTalk View ME Station is the runtime environment for HMI applications. FactoryTalk View ME Station is automatically installed and activated on PanelView Plus terminals. FactoryTalk View ME Station activation is required when running HMI applications on industrial computers.

FactoryTalk View ME software offers many advantages:

- Alarms to alert operators to conditions that require immediate action
- Security to restrict operator access to specific displays
- RecipePlus for machine or process recipe management
- Runtime language switching supports up to 20 languages per runtime application⁽¹⁾
- Global and predefined objects are time and memory savers
- RSLogix 5000® and Studio 5000 Logix Designer® process faceplates
- Ability to convert runtime application to design application
- Parameter passing to facilitate reuse of displays and design efficiency

⁽¹⁾ An application can support up to 40 languages, but only 20 languages are allowed in the runtime application.

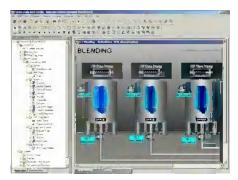
FactoryTalk View Site Edition Software

FactoryTalk View Site Edition (SE) software is an HMI for developing supervisorylevel monitoring and control applications. This distributed and scalable architecture can be applied to a standalone, one-server/one-user application or to multiple users who interface with multiple servers. Runtime servers and clients are supported for customers to develop and deploy a multi-server/multi-client application.

FactoryTalk View SE applications are created and tested within the FactoryTalk View Studio design environment:

- Share data and seamless integration with other FactoryTalk enabled products. The FactoryTalk Services Platform provides common services such as security, alarming, and diagnostics across products.
- Optimize plant communication with FactoryTalk Live Data and premier connectivity to Rockwell Automation controllers.
- Access tag information directly in the controller, which eliminates the need to create HMI tags.
- Configure an application from anywhere on the network and make changes to a running system with a remote, multiuser configuration capability.
- Define graphic displays once and reference them throughout a distributed system.
- Provide an audit trail of operator and alarm information in a centralized log database.
- Customize the operator experience by using client-side VBA and the exposed graphics object model.
- Maximize system availability with online creation and editing of graphics and optional server redundancy.

FactoryTalk View Studio Software



FactoryTalk View Machine Edition and FactoryTalk View Site Edition share a common design environment called FactoryTalk View Studio for creating applications. The ability to edit and reuse projects in FactoryTalk View Studio improves portability between embedded machine and supervisory HMI systems.

With FactoryTalk View software, all products in the suite are built on the same integrated, scalable architecture. Application developers can import entire machine-level applications into supervisory-level applications or drag individual components and drop them right into supervisory projects, which saves development time and reduces engineering and training costs.

Plus, you can protect your current HMI investments by importing PanelBuilder® 32 (PanelView™) applications into FactoryTalk View ME software and RSView® 32 applications into FactoryTalk View SE software.

With FactoryTalk View Studio software, you can do the following:

- Configure one operator station or an entire distributed application from one location.
- Access tags from OPC servers throughout the system via a tag browser that presents direct controller tags and HMI tags in a logical hierarchy.
- Remotely configure RSLinx® and FactoryTalk View SE servers.
- Create displays by using a full-featured graphics editor.
- Define display test in multiple languages, allowing operators to switch the language at runtime.
- Use pre-engineered faceplates to interface with the process control functions in the Logix controllers.



FactoryTalk ViewPoint Software



An add-on to FactoryTalk View SE software and PanelView Plus 6 or 7 terminals, FactoryTalk ViewPoint software provides on-demand access to important information about your plant or process from a web browser. Plant managers, supervisors, OEMs, system integrators, and other key stakeholders can now access, monitor, and interact with plant floor operations from virtually any location. The thin-client configuration means no client software to install and maintain, which lowers the total cost of ownership:

- •Fully scalable, animated web applications viewable in the office, at home, or on the road
- •Gives managers, OEMs, and system integrators read and write capability to both view and control real-time plant floor operations by logging in via an internet browser.
- Gain fast access to real-time information by using a standard web browser.
- Supports multiple browsers and client devices for increased flexibility.
- Lets FactoryTalk View projects be web-enabled without requiring application changes.
- Monitor and control HMI applications, perform diagnostics, and provide remote support without having to be at customer sites.

Software Comparison

Technology

Customer Requirements	FactoryTalk View Site Edition (SE)	FactoryTalk View Machine Edition (ME		
Operating systems (32-bit)	• Window	Windows 8.1 Professional		
	• Windows 8.1 Enterprise			
	• Window	vs 8 Professional		
		ws 8 Enterprise		
		or Professional SP1 both supported		
		SP2 and 2008 R2 Standard SP2 supported		
		XP Professional SP3		
	• Windows Serve	er 2003 R2 Standard SP2		
Operating systems (64-bit)	• Window	s 8.1 Professional		
		vs 8.1 Enterprise		
	11111401	vs 8 Professional		
		• Windows 8 Enterprise		
		7 Professional SP1		
	• Windows 7 Enterprise SP1			
	Windows 7 Ultimate SP1 We down 5 area 2012 Good and			
	Windows Server 2012 Standard Windows Server 2012 R2 Standard			
	Windows Server 2012 K2 Standard Windows Server 2008 Standard SP2			
	Windows Server 2008 R2 Enterprise SP1 or 2008 Server R2 Standard SP1			
		XP Professional 32-bit SP3 supported only, not 64 bit		
		er 2008 R2 Standard SP1		
Embedded platforms		Х		
Windows domain security	Х	Х		
OPC/ActiveX	Х	Х		
FactoryTalk enabled	Х	Х		
Server-side VBA				
Client-side VBA	Х			

Architecture

Customer Requirements	FactoryTalk View Site Edition		FactoryTalk View Machine Edition
Primary application	Supervisory level: server, multiple-cli	single-station or multiple- ent	Machine level: single-station
Tag-based HMI		Х	Х
Direct referencing		Х	X
	Network (Distributed)	Local	
Max number of servers/clients	10/50		
FactoryTalk ViewPoint	Х	Х	x ⁽¹⁾
Thin clients (terminal services)	Х		
Multi-user development	Х		
Remote configuration at runtime	Х		
Redundancy – data server	Х		
Redundancy - HMI server	Х		

⁽¹⁾ Supported only on PanelView™ Plus 6 and PanelView™ Plus 7 terminals.

Features

Customer Requirements	FactoryTalk View Site Edition	FactoryTalk View Machine Edition
Animation ⁽¹⁾	And touch	No touch animation
Alarms	 FactoryTalk Alarms and Events HMI alarms Digital and analog Defined alarm severities Alarm log 	Tag-based (from controller) Alarm log
Data logging	 20 data log models per project Each with up to 10,000 tags Log to ODBC or proprietary database 	1 data log model per project With up to 100 tags 1,000 K records max Export to dbf
Trend version	TrendX 4.0	TrendX 4.0 subset
Security	Security assigned to tags, graphic displays, macros, commands, OLE objects Local or Windows security	Display-based Local or Windows security
Other features	Test run macrosDerived tagsEvent detector	Test run macros Derived tags S/BTest RunMacrosDerived Tags
Price model	Display-based pricing Multiple levels	Included with PanelView Plus 6 or display- based pricing Multiple levels for FactoryTalk View ME Station

⁽¹⁾ Includes visibility, color, fill, horizontal and vertical position, width, height, rotation, horizontal and vertical slider, and more.

Studio 5000 View Designer® HMI Software

Studio 5000 View Designer® is the development environment for PanelView 5500 operator interface terminals, and is included as part of the Studio 5000 Automation Engineering and Design Environment™. This integrated environment allows engineers to enter configuration information only once and leverage it across the entire automation design system. The integration of the PanelView 5500 with Studio 5000® can help you build modern applications more easily and make data-driven decisions faster.

Using Studio 5000 View Designer with ControlLogix® controllers provides enhanced integration with features such as:

- Logix-based alarms that are automatically available on the PanelView 5500 platform. No alarm configuration is necessary in the HMI application.
- Pre-configured system banner, alarm summary, and diagnostic displays that reduce design time and offer a consistent user experience.
- High-speed HMI buttons that provide quick response and feedback for machine-jogging applications.
- Logix tag extended-property support that helps to develop richer content.
- An intuitive View Designer environment that reduces configuration time.
- Scalable vector graphics that automatically adjust objects and screens to any terminal size.
- A searchable toolbox of graphic elements with built-in animations that simplify configuration.

Operating System and Service Pack Compatibility

This version of the Studio 5000 View Designer application has been tested on the following operating systems:

- Microsoft® Windows® 7 Professional (64-bit) with Service Pack 1
- Microsoft 7 Home Premium (32-bit) with Service Pack 1
- Microsoft Windows Server 2008 R2 Standard Edition with Service Pack 1
- Microsoft Windows 8 Professional (64-bit)
- Microsoft Windows 8.1 Professional (64-bit)
- Microsoft Windows Server 2012 Standard Edition (server version of Windows 8)

Note: While the Windows 8 and Windows 8.1 operating systems run on many touch-enabled devices, various features of the View Designer application may not be touch-enabled. Most functions are expected to work with touch, but the software has only been tested with a keyboard and mouse.

This version of the Studio 5000 View Designer application is expected to operate correctly on all other editions and service packs of the following operating systems, but has not been tested:

- Microsoft Windows 7
- Microsoft Windows Server 2008 R2
- Microsoft Windows 8
- Microsoft Windows Server 2012
- Microsoft Windows Server 2012 R2

Software Selection

To choose your preferred language, replace the xx in the catalog number with EN for English, DE for German, FR for French, JP for Japanese, or ZH for Chinese.

FactoryTalk View Machine Edition (ME) Software

Cat. No.	Description
9701-VWSTMxxE	FactoryTalk View Studio for Machine Edition – Configuration software to develop and test machine level HMI applications. FactoryTalk View Machine Edition includes RSLinx® Enterprise and KEPServer Enterprise software.

To choose your preferred language, replace the xx in the catalog number with EN for English, DE for German, FR for French, JP for Japanese, or ZH for Chinese.

FactoryTalk View Machine Edition (ME) Station

Cat. No.	Description (1) (2)
9701-VWMR015AxxE	FactoryTalk View ME Station runtime 15 displays
9701-VWMR030AxxE	FactoryTalk View ME Station runtime 30 displays
9701-VWMR075AxxE	FactoryTalk View ME Station runtime 75 displays
9701-VWMR250AxxE	FactoryTalk View ME Station runtime 250 displays RS-232 operating cable, 9-pin D-shell to 8-pin Mini DIN

⁽¹⁾ FactoryTalk View Machine Edition Station is the Runtime environment where FactoryTalk View ME projects created with FactoryTalk View Studio software are run on any computer with a Windows operating system.

To choose your preferred language, replace the xx in the catalog number with EN for English, DE for German, FR for French, JP for Japanese, or ZH for Chinese.

FactoryTalk View Site Edition (SE) Software

Cat. No.	Description ⁽¹⁾
9701-VWSTxxE	FactoryTalk View Studio for FactoryTalk View Enterprise- configuration software to develop and test machine level and supervisory level HMI applications
9701-VWSCWAxxE	FactoryTalk View SE Client – software to view and interact with FactoryTalk View SE Servers (2)
9701-VWSCRAxxE	FactoryTalk View SE View Client - provides read-only capabilities
9701-VWSB015AxxE	FactoryTalk View SE Station 15 display
9701-VWSB025AxxE	FactoryTalk View SE Station 25 display
9701-VWSB100AxxE	FactoryTalk View SE Station 100 display
9701-VWSB250AxxE	FactoryTalk View SE Station 250 display
9701-VWSB000AxxE	FactoryTalk View SE Station unlimited display
9701-VWSS025LxxE	FactoryTalk View SE Server 25 display with RSLinx® Enterprise
9701-VWSS100LxxE	FactoryTalk View SE Server 100 display with RSLinx Enterprise
9701-VWSS250LxxE	FactoryTalk View SE Server 250 display with RSLinx Enterprise
9701-VWSS000LxxE	FactoryTalk View SE Server unlimited display with RSLinx Enterprise

⁽¹⁾ FactoryTalk View Station and FactoryTalk View SE Server include RSLinx Enterprise and RSLinx Classic software, version 3.70.

⁽²⁾ FactoryTalk View ME Station Runtime is included with all PanelView Plus 6 or PanelView Plus 7 terminals.

⁽²⁾ FactoryTalk View SE Server stores HMI project components and serves to clients, for example, graphic displays.

FactoryTalk ViewPoint Software

Cat. No. ⁽¹⁾	Description ⁽²⁾
9522-VWP01RENE	FactoryTalk ViewPoint 1-client system
9522-VWP03RENE	FactoryTalk ViewPoint 3-client system
9522-VWP05RENE	FactoryTalk ViewPoint 5-client system
9522-VWP10RENE	FactoryTalk ViewPoint 10-client system
9522-VWP25RENE	FactoryTalk ViewPoint 25-client system
9522-VWP50RENE	FactoryTalk ViewPoint 50-client system

⁽¹⁾ Order any of these catalog numbers to use FactoryTalk ViewPoint software with FactoryTalk View SE network or local applications.

Third-party Connectivity

Cat. No.	Description
9301-OPCSRVENE	KEPServer Enterprise FactoryTalk View Site Edition and FactoryTalk View Machine Edition

Studio 5000 HMI Software

Cat. No.	Description
9324-RLD200ENE	ESD - Studio 5000 Mini, English
9324-RLD200ENM	MEDIA - Studio 5000 Mini, English
9324-RLD250ENE	ESD - Studio 5000 Lite Edition, English
9324-RLD250ENM	MEDIA - Studio 5000 Lite Edition, English
9324-RLD300ENE	ESD - Studio 5000 Standard, English
9324-RLD300ENM	MEDIA – Studio 5000 Standard, English
9324-RLD600ENE	ESD - Studio 5000 Full Edition, English
9324-RLD600ENM	MEDIA - Studio 5000 Full Edition, English
9324-RLD700NXENE	ESD - Studio 5000 Professional Edition, English
9324-RLD700NXENM	MEDIA - Studio 5000 Professional Edition, English

⁽²⁾ FactoryTalk ViewPoint server and one client access license is included with the purchase of a PanelView Plus 6 or PanelView Plus 7 terminal. No other catalog numbers are required to use FactoryTalk ViewPoint software with PanelView Plus 6 or PanelView Plus 7 terminals.

Additional Resources

These documents contain more information about related products from Rockwell Automation.

Resource	Description
PanelView 5500 Terminal Specifications Technical Data, publication <u>2715-TD001</u>	Provides technical specifications, certifications, and environmental specifications for the PanelView 5500 terminals.
PanelView Plus 7 Performance Terminals Technical Data, publication <u>2711P-TD009</u>	Provides technical specifications, certifications, and environmental specifications for the PanelView™ Plus 7 Performance terminals.
PanelView™ Plus 7 Standard Terminals Technical Data, publication <u>2711P-TD008</u>	Provides technical specifications, certifications, and environmental specifications for the PanelView™ Plus 7 Standard terminals.
PanelView Plus 6 Specifications Technical Data, publication <u>2711P-TD005</u>	Provides technical specifications, certifications, and environmental specifications for the PanelView Plus 6 terminals.
MobileView Tethered Operator Terminal Technical Data, publication <u>2711T-TD001</u>	Provides technical specifications, certifications, and environmental specifications for the MobileView tethered operator terminals.
PanelView 800 Terminals Technical Data, publication <u>2711R-TD001</u>	Provides technical specifications, certifications, and environmental specifications for the PanelView 800 terminals.
Industrial Computers and Monitors Specifications Technical Data, publication <u>IC-TD001</u>	Provides technical specifications, certifications, and environmental specifications for the industrial computers and monitors.
PanelView Plus 6 Terminals to PanelView Plus 7 Terminals Catalog Number Conversions Migration Guide, publication 2711P-AP004	Provides information on how to convert PanelView™ Plus 6 terminals to the new generation terminals: PanelView Plus 7 Performance terminals and PanelView Plus 7 Standard terminals.
Industrial Automation Wiring and Grounding Guidelines, publication 1770-4.1	Provides general guidelines on how to install a Rockwell Automation® industrial system.
Product Certifications website, http://www.rockwellautomation.com/global/certification/overview.page	Provides declarations of conformity, certificates, and other certification details.

You can view or download publications at http://www.rockwellautomation.com/literature/. To order paper copies of technical documentation, contact your local Allen-Bradley distributor or Rockwell Automation sales representative.

Rockwell Automation Support

Use the following resources to access support information.

Technical Support Center	Knowledgebase Articles, How-to Videos, FAQs, Chat, User Forums, and Product Notification Updates.	www.rockwellautomation.com/knowledgebase
Local Technical Support Phone Numbers	Locate the phone number for your country.	www.rockwellautomation.com/global/support/get-support- now.page
Direct Dial Codes	Find the Direct Dial Code for your product. Use the code to route your call directly to a technical support engineer.	www.rockwellautomation.com/global/support/direct-dial.page
Literature Library	Installation Instructions, Manuals, Brochures, and Technical Data.	www.rockwellautomation.com/literature
Product Compatibility and Download Center (PCDC)	Get help determining how products interact, check features and capabilities, and find associated firmware.	www.rockwellautomation.com/global/support/pcdc.page

Documentation Feedback

Your comments will help us serve your documentation needs better. If you have any suggestions on how to improve this document, complete the How Are We Doing? form at http://literature.rockwellautomation.com/idc/groups/literature/documents/du/ra-du002 -en-e.pdf.

Rockwell Automation maintains current product environmental information on its website at http://www.rockwellautomation.com/rockwellautomation/about-us/sustainability-ethics/product-environmental-compliance.page.

Allen-Bradley, Compact I /O, Compact GuardLogix, Connected Components Workbench, ControlLogix, DH+, FactoryTalk, FLEX I/O, GuardLogix, Integrated Architecture, Kinetix, LISTEN. THINK. SOLVE, Logix5000, Micro800, MicroLogix, MobileView, PLC-5, PanelBuilder, PanelView, PlantPAx, POINT I/O, PowerFlex, RSLinx, RSLogix 5000, RSView, Rockwell Automation, Rockwell Software, SLC, Stratix, Studio 5000, Studio 5000 Logix Designer, and Studio 5000 View Designer are trademarks of Rockwell Automation, Inc.

Trademarks not belonging to Rockwell Automation are property of their respective companies. EtherNet/IP is a trademark of ODVA, Inc.

www.rockwellautomation.com

Power, Control and Information Solutions Headquarters

Americas: Rockwell Automation, 1201 South Second Street, Milwaukee, WI 53204-2496 USA, Tel: (1) 414.382.2000, Fax: (1) 414.382.4444 Europe/Middle East/Africa: Rockwell Automation NV, Pegasus Park, De Kleetlaan 12a, 1831 Diegem, Belgium, Tel: (32) 2 663 0600, Fax: (32) 2 663 0640 Asia Pacific: Rockwell Automation, Level 14, Core F, Cyberport 3, 100 Cyberport Road, Hong Kong, Tel: (852) 2887 4788, Fax: (852) 2508 1846